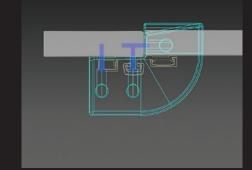
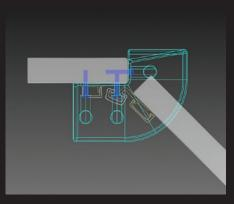
Now make angle-cut stall doors ligature resistant when open or closed.










DOOR OPEN 45°



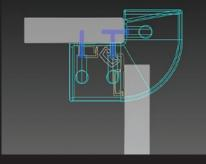
Your patients want privacy, but angle-cut bathroom stall doors pose a threat. It's too easy to hang objects from the hinge that could injure you when the door is open or closed. But not anymore.

Our **NEW PATENT-PENDING TIPIT OC** makes existing or new SELECT full mortise and full surface geared continuous hinges ligature resistant.

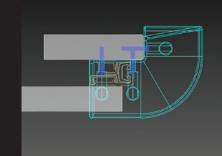
Call us or visit select-hinges.com/tipit.



SELECT Products Limited | Ph: 800-423-1174 | Fax: 800-423-7107 www.select-hinges.com © 2020 SELECT Products Limited Printed in U.S.A. #FL-041020



DOOR OPEN 90°



DOOR OPEN 180°

Increase patient safety with

The SELECT ligature-resistant TIPIT[®] can immediately add safety to doorways in both new and retrofit applications

FOR USE IN HOSPITALS, CORRECTIONAL FACILITIES, SCHOOLS AND OTHER INSTITUTIONS

SELECT's patented, ligature-resistant TIPIT[®] keeps patients safer. Whether as a retrofit application for existing hinges or in new construction, the TIPIT will deter patients or inmates from harming themselves by hanging objects from the hinge.



Black polymer TIPIT[®] CB

TIPIT[®] C

- For new construction or retrofit applications.
- Mounts on surface of frame above most brands of concealed continuous geared hinges.
- Fits SELECT hinge models SL11, SL14, SL18, SL24, SL26, SL27, SL31, SL38, SL44, SL48 and SL84.



Gray polymer TIPIT[®] CG



Metal TIPIT® CM

- Includes a small TIPIT[®] and one (1) #10 Torx[®] security screw.
- Order hinge, and specify TIPIT color/material:
 - Black polymer [TIPIT CB]
 - Gray polymer [TIPIT CG]
 - Metal [TIPIT CM]

NOTE: Not for use with concealed safety hinges (SL71).



Black polymer TIPIT[®] LB

TIPIT[®] L

- For new construction or retrofit applications.
- Mounts on surface of frame above most brands of full surface, half surface, half mortise, swing clear and concealed safety geared continuous hinges.
- Fits SELECT hinge models SL21, SL41, SL52, SL53, SL54, SL57, SL71 and SL77.
- Includes a large TIPIT[®] and four (4) #10 Torx[®] security screws.
- Order hinge, and specify TIPIT color/material:
 - Black polymer [TIPIT LB]
 Gray polymer [TIPIT LG]
 - Metal [TIPIT LM]



Gray polymer TIPIT[®] LG

TIPIT® L Hinge Prep

- Factory preparation of door leaf covers for field installation of #10 Torx[®] security screws.
- Available on SL21 and SL57 full surface hinges, and SL53, SL54 and SL77 half surface hinges.
- Order hinge, and specify [TIPIT PREP].
- Order TIPIT[®] L separately.

NOTE: TIPIT PREP is not necessary for SL41 swing clear hinges, SL52 half mortise hinges or SL71 concealed safety hinges.



Metal TIPIT[®] LM

METAL TIPIT[®] LM AND SL57 COMBINATION MEETS SAFETY REQUIREMENTS

The SELECT SL57 aluminum full surface geared continuous hinge topped with our new, patented metal TIPIT® LM is designed to meet patient safety standards. See us at the OMH link below and in the 2018 Facility Guidelines Institute (FGI) Behavioral Health Design Guide. Don't wait for a Joint Commission inspection – call SELECT today!

SELECT Products Limited Ph: 800-423-1174 Fax: 800-423-7107 www.select-hinges.com