

Notes:

- 1. Do not scale drawing.
- A door closing mechanism with a minimum force of 3 lbs. pull at the FM973U release latch unit is required for positive operation of unit.
- 3. Anchorage to supporting wall should be capable of withstanding a 300 lb. pull.
- 4. Factory mutual approved for Class 1, Division 2 locations.
- 5. FM973U has a 75 lb. maximum holding force.
- 6. Power requirements: 12VDC, 24VDC, 24VAC, 120VAC:

12 VDC .08 amps 24 VDC .08 amps 24 VAC .150 amps 120 VAC .150 amps

- 7. All mounting preparation to be done by others.
- 8. All dimensions given in inches.

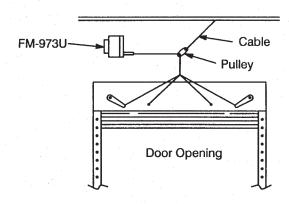
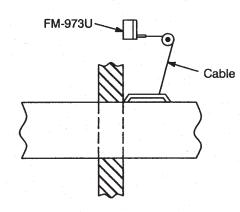
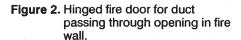


Figure 1. Rolling steel fire door shown above. The FM-973U is adaptable to many other doors or shutters through the use of various linkage systems.





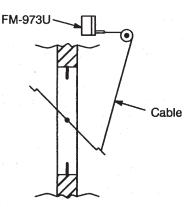


Figure 3. Center pivoted self-closing window.

FM972U and FM973U Door Release Overhead/Rolling Door and Special Door Application RIXSON

ASSA ABLOY

www.rixson.com

TEMPLATE NUMBER

DR100020

DATE

02-09