



CO-220

Standalone classroom lockdown solution with remote fob and visual indicator



Overview

The CO Series standalone classroom lockdown solution with remote fob and visual indicator is the ideal solution for customers who require the ability to initiate immediate local lockdown of up to 10 paired locks within range in the event of an emergency. The CO-220 classroom lockdown solution with remote fob and visual indicator can be put into a lockdown state (panic mode) from within the room by authorized staff members utilizing a pre-paired remote fob.

The CO-220 classroom lockdown solution with remote fob and visual indicator is computer or manually programmable with user rights stored on the lock. The Handheld Device (HHD), used in conjunction with your access control software, allows you to easily add or delete users and retrieve audits.

By issuing electronic credentials, you can minimize the number of mechanical keys issued which protects the integrity of your key system. A variety of credential readers are also available, including keypad, magnetic stripe and proximity.

Cylindrical, mortise and exit trim chassis options are available as well as a wide variety of finishes and levers to suite with your existing hardware. Mechanical key override is standard and compatible with multiple cylinder types.

The CO Series has been tested to the highest standards in the industry to ensure the quality and reliability you have come to expect from Schlage. The CO Series is ANSI/BHMA A156.25, ANSI/BHMA Grade 1 certified, and UL 10C Listed.

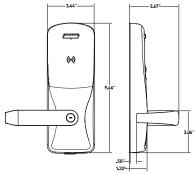
Features and benefits

- Includes one pre-paired remote lockdown fob
 - Typical range of up to 75' on secured side and up to 25' on exterior side of the door¹
- Continuous internal LED illumination during lockdown/panic mode
- In lockdown/panic mode, only administrative/ safety official credentials will override lock
- Always free egress even in lockdown/panic mode
- Manually or computer programmable with audit trail
- Up to 2000 users and up to 2000 audits²
- Up to 32 holidays and 16 time zones²
- ANSI/BHMA A156.25, ANSI/BHMA Grade 1 certified and UL 10C Listed
- User rights stored on the lock
- The ability to add and delete users at the lock
- Available in cylindrical, mortise and exit trim options
- Compatible with major brands of key systems

¹ Depending on building construction

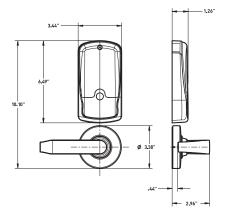
² Depending on standalone access control software

Exterior of the lock



Interior of the lock

Cylindrical



CO-220 electronic lock specifications			
Users	Up to 2,000 ¹		
Audits	Up to 2,000 ¹		
Credential verification time	≤1 second		
Visual/audible communications	Tri-colored LED's and audible indicators		
Power supply	4 AA batteries (standard off the shelf: included)		
Voltage range	4 VDC to 7 VDC		
Max current requirement	Up to 250 mA		
Battery life	Up to 2 yrs with 4AA batteries		
Operating temperature - exterior	-31° to 151°F (-35° to 66°C)		
Operating temperature - interior	32° to 120°F (0° to 49°C) due to batteries		
Operating humidity	0 - 100% non-condensing		
Certifications	ANSI/BHMA A156.25, ANSI/BHMA Grade 1, UL 10 C, FCC Part 15, ADA and RoHS		

Functions

Classroom security²

Standard status signals

- Mechanical key override
- Battery status indicated by blinking lights

Fob specifications

Battery life Up to 2 years with a CR2025 coin cell battery

- Remote lockdown fob (part #4485001) is shipped standard with the lock and can be paired to a single lock.
- Remote lockdown fob (part #24744856) is sold separately as an accessory and can be paired to up to ten locks.
- Each lock can be paired to up to ten fobs.

Schlage Utility Software on Handheld Device

The Schlage Utility Software (SUS) on the Handheld Device (HHD) provides an easy way to manage people, audits and locks for simple access control management.

Schlage Utility Software

- Initialize lock and accessories
- Field configure devices
 - Credential reader formats
 - Lock function
 - Unlock period
 - Failure mode
 - Audible alarm on/off
- Service and diagnostics
- Battery status
- Validate hardware and software revision
- Troubleshooting status signals
- New device template simplifies configuration

HHD

- 3.5 inch display
- Touch screen/keypad backlit
- 32-bit processor
- OS: Windows Mobile 6.5
- Memory: 128 MB RAM/ 256 MB ROM
- Battery: rechargeable Li-ion
- Dimensions: 5.1" x 2.8" x 0.65" (13.0 cm x 7.2 cm x 1.7 cm)
- Weight: 0.42 lbs (190 g)
- 5 ft (1.2 m) drop to steel surface, 2 drops per 6 sides



For replacement HHD devices with a serial cable connection, please contact Technical Support at 877.671.7011.

¹ Depending on access control software

² To ensure safety, all functions always allow for free egress

Mechanical specifications				
Chassis	Cylindrical	Mortise	Exit trim	
Handing	Handed to order, field reversible			
ANSI standard (Meets or exceeds)	A156.25 A156.2 Series 4000 Grade 1	A156.25 A156.13 Series 1000 Grade 1	A156.25 A156.3	
Door thickness	1 3/4" standard, 1 3/8" to	o 2 ³/4" optional (availa	ble in 1/8" increments)	
Backset	Standard: 2 ³ / ₄ " Optional: 2 ³ / ₈ ", 3 ³ / ₄ ", 5"	2 ³ / ₄ " only	Defined by exit device	
Latch bolt	Standard: 1/2" throw Optional: 3/4" throw	Standard: 3/4" throw Optional: 1" throw mortise o	on exit device	
Levers	For lever base metals see le	ver and cylinder compa	atibility data sheet (010432)	
Strike			Provided by exit device	
Cylinder and keys	Schlage 6-pin Everest 29 S123 keyway cylinder with two patented keys standard Additional options available including Standard, SFIC, FSIC and competitor brands. See lever and cylinder compatibility data sheet (010432)			
Exit device compatibility	See CO Series exit trim compa	atibility data sheet (004	4183)	





Full cylinder

Interchangeable Core



Small Format Interchangeable Core

Reader specifications

	Keypad	Magnetic stripe	Proximity
Frequency standards	N/A	ABA, ISO76XX standard high and low coercivity	125 kHz
Maximum read range	N/A	N/A (swipe card)	up to 1.25"
Compatibility	3-6 digit pin code	Triple track reader (1, 2 or 3), field configurable	Schlage, XceedID®, HID®, GE/CASI ProxLiteTM and AWID®
Compatible XceedID/ Schlage credentials	N/A	Configurable to read complete track 1, 2 or 3	125 kHz clamshell, ISO card, ISO card with magnetic stripe, keyfob, and PVC disk (7000 Series)
Style/layout	12-button, 3x4 matrix	Option for 12-button, 3x4 matrix	Option for 12-button, 3x4 matrix

Available CO-220 reader options



Keypad



Proximity ■ KEYPAD



Proximity




Magnetic Stripe



Magnetic Stripe ■ KEYPAD

Ordering information



Selections correspond with the numbers above

Standards options are indicated in bold. See price book for specific configuration options.

3	Chassis		
CY	Cylindrical		
MS	Mortise		
993R	Exit trim- Rim/CVC/CVR		
993M	Exit trim- mortise		
993DT	Exit dummy trim		
4	Function		
75	Classroom Security		
5	Reader		
KP	Keypad		
PR	Proximity		
PRK	Proximity + keypad		
MS	Magnetic stripe		
MSK	Magnetic stripe + keypad		
6	Lever		
SPA	Sparta		
RHO	Rhodes		
ATH	Athens		
TLR	Tubular		
Available v	Available with knurled surface		

7	Finish	
626	Satin chrome	
605	Bright brass	
606	Satin brass	
612	Satin bronze	
619	Satin nickel	
625	Bright chrome	
643e	Aged bronze	
626AM	Satin chrome antimicrobial	
8	Lever cylinder type	
PD	Schlage 6-pin full cylinder	
See price book for other SFIC, FSIC and less cores options available. Compatible with Schlage, Sargent, Corbin, Medeco and Yale.		
9	Keyway type	
S123	Everest 29	
See price book for other available keyway options including master keying		
10	Handing	
RH	Right handed	

Right handed reverse Left handed

Left handed reverse

11	Backset and latch or armor front
Cylindric	al
13-049	2 ³ / ₄ " backset, deadlatch,
	square corner, 1 1/8" x 2 1/4"
Mortise	
09-663	Armor front, 1 1/4" wide,
	square corner
	ook for mortise deadbolt and other backset and is or armor front options
12	Strike
Cylindric	al
10-025	13/16" lip, ANSI, no box,
	11/4" x 47/8"
Mortise	
10-072	13/16" lip, 11/4" x 47/8"
	square corner, box
See price bo	ook for other available strikes
13	Door thickness
13/4"	
	cknesses available between
13/8" and	Z 3/4"

Lever styles

Standard cylinders shown, SFIC and FSIC also available.





Rhodes





Tubular Athens

Finishes

Field reversible

Warm tone finishes

RHR

LHR

LH



Bright brass



Satin brass



Satin bronze



Aged bronze



Satin nickel



See price book for detail



626

Bright chrome Satin chrome



Satin chrome with

626AM

 $Allegion, the \ Allegion\ logo, Schlage, the \ Schlage\ logo, XceedID, and \ Falcon\ are\ trademarks\ of\ Allegion\ plc,\ its\ subsidiaries\ and/or\ affiliates$ in the United States and other countries. All other trademarks are the property of their respective owners.

About Allegion

Allegion (NYSE: ALLE) is a global pioneer in safety and security, with leading brands like CISA, Interflex, LCN, Schlage and Von Duprin, Focusing on security around the door and adjacent areas, Allegion produces a range of solutions for homes, businesses, schools and other institutions. Allegion is a \$2 billion company, with products sold in almost 130 countries. For more, visit www.allegion.com.



© 2015 Allegion 009575, Rev. 08/15 www.allegion.com/us