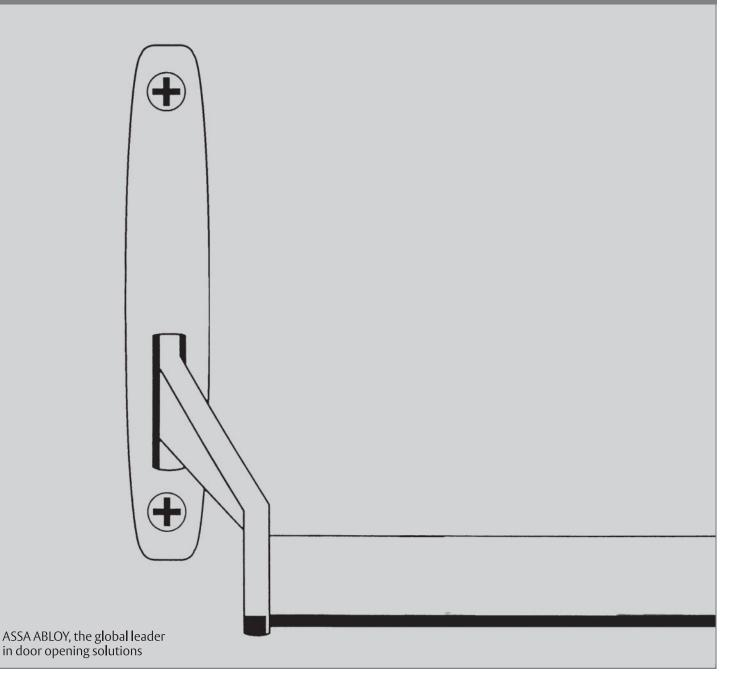
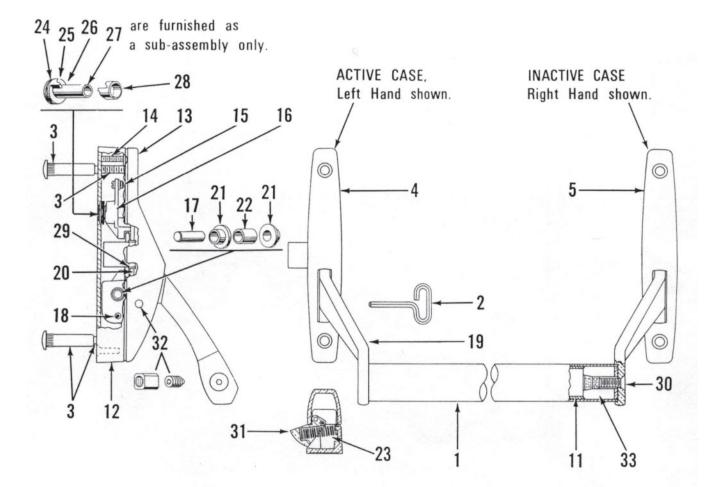
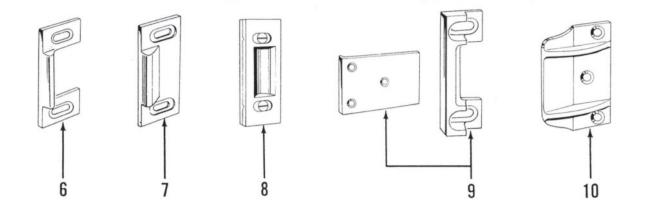


ED7000 Series

Exit Device Parts Manual







Corbin Russwin ASSA ABLOY

ASSA ABLOY, the global leader in door opening solutions

ED7200

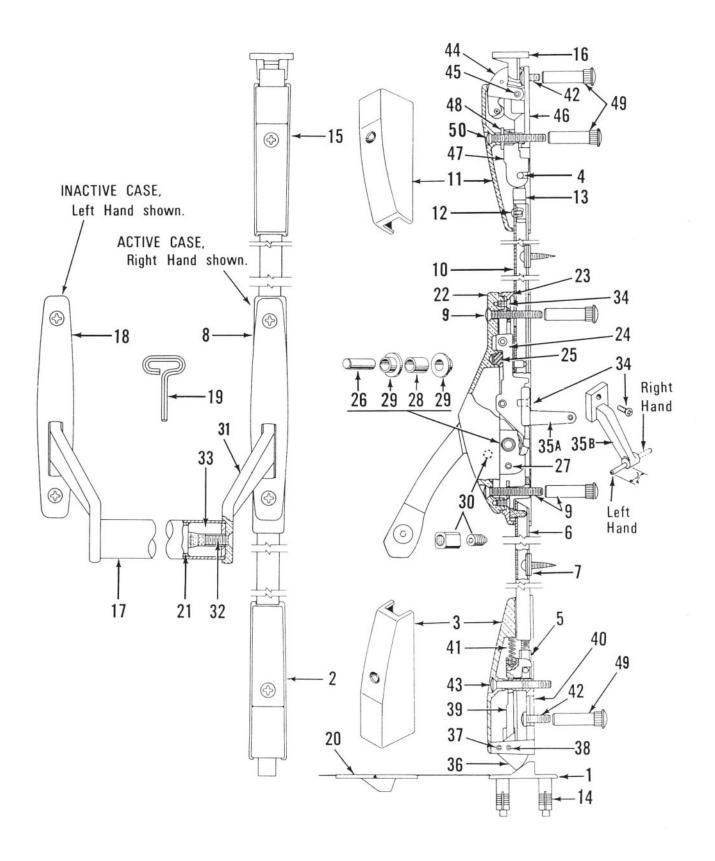
ED7000 Owner's Manua

PART NO.

TEM	PART N	AME and DESCRIPTIC	N	PART NO.	ITEM	PART	NAME a	nd DESCRIPTIC	NC
1		egularly 31 11/16" long,		141L59	10	ADJ. STRIKE	(includes	screws)	
	UI	nless otherwise specifie	d		11	REINFORCIN	G TUBE s	specify length	2
2	WRENCH			123F53	12	ACTIVE CASE			
3		SCREW PACKET 13		329F75	13	COVER E	D7200,	00	
	No Outside Trim, For Active & Inactive Cases		4" Door	269F91			D7200 x	M66	ī
	(4 each Sex Nuts	& Bolts) 21/	4" Door	270F01			D7200 x	M52, M52 x M66	
	ED7200.	1 ³ /	8" Door	329F76	14			HEAD MACHINE SC	REW
	ED7200 x M52		4" Door	269F92	15	SCREW			
	ED7200 x M66 (2 each Sex Nuts		4" Door	270F02	16	LATCH RETR	ACTOR	ED7200 x M6	66
4	ACTIVE CASE	ED7200	R. H.	269F69					
	SUB ASS'Y	201200	L. H.	269F70			L.	ED7200	
		ED7200 x M52	R. H.	269F71	17	LEVER PIVO	г		
	LD/200 X MOL		269F72	18	59-040-187-05-0750 ROLLPIN		ROLLPIN		
		ED7200 x M66 R. H.		269F65	19	LEVER			5
		LD/200 x moo	L. H.	269F66					i
		ED7200 x M52 x M6	R. H.	269F67	20 LATCH PIN				-
		ED1200 X WI32 X WI	L. H.	269F68	21	BUSHING			
		-			22	NYLINER			
				1 1	23	LATCH SPRIN	IG		
					24	WASHER	E	D7200 x M66	10
5	INACTIVE CASE	ED7200, ED7200 x M66	R. H.	269F73			E	07200	
		ED/200 X 1000	L.H.	269F74	25	SPRING WAS	HER	and the stay of	
			L. N.	209774	26	HUB			
		ED7200 x M52,	R. H.	269F75	27	HUB SHANK			
		ED7200 x M66 x M52	2		28	HOLDBACK S	LEEVE		
			L. H.	269F76	29	NYLON WASH	HER		
6	ADJ. STRIKE (inc	cludes screws)		145F56	30	5/16-24 UNF-2A	X 11/2" FH S	OCKET MACHINE	SCR
7	ADJ. STRIKE (inc	cludes screws)		145F55	31	LATCH SUB A	SS'Y		
8	ADJ. STRIKE (inc	ludes screws)		142F43	32	DOGGING DE	VICE SU	B ASS'Y	
9	ADJ. STRIKE (inc	ludes screws)		300F71	33	TENON SUB	ASS'Y		

10	ADJ. STRIKE (includes	screws)	292F41
11	REINFORCING TUBE	specify length	141L54
12	ACTIVE CASE		269F36
13	COVER ED7200, R.H.		269F33
	ED7200 >	k M66 L. H.	269F34
	ED7200>	x M52, x M52 x M66	269F34
14	10-32 X 1* PHILLIPS FLAT	HEAD MACHINE SCREW	291F57
15	SCREW		333F51
16	LATCH RETRACTOR	ED7200 x M66	269F39
	_	ED7200	269F40
17	LEVER PIVOT		269F48
18	59-040-187-05-0750	ROLLPIN	228F80
19	LEVER	R. H.	269F32
		L. H.	269F31
20	LATCH PIN		269F58
21	BUSHING	and the second s	269F49
22	NYLINER		269F47
23	LATCH SPRING		269F53
24	WASHER	D7200 x M66	269F56
	E	D7200	269F55
25	SPRING WASHER		269F57
26	HUB		269F37
27	HUB SHANK		269F52
28	HOLDBACK SLEEVE		269F46
29	NYLON WASHER		164F32
30		SOCKET MACHINE SCREW	261F31
31	LATCH SUB ASS'Y		376F42
32	DOGGING DEVICE SU	JB ASS'Y	321F90
33	TENON SUB ASS'Y		378F74

*See page 8 for Inactive Case component parts list.



Corbin 2

ED7400

ED7000 Owner's Manual

ITEM	PART NAME and	DESCRIP	PTION		PART NO.
1	BOTTOM STRIKE (include:	s screws	and an	chors)	352F04
2	BOTTOM LATCH SUB ASS (complete bottom latch less				351F90
3	BOTTOM LATCH COVER				351F72
4	PIN				352F03
5	ADJUSTING BOLT				351F93
6	ADJ. BOTTOM ROD SUB	ASS'Y			392L19M537
7	ROD GUIDE SUB ASS'Y				352F01
8	ACTIVE CASE	With do	gging	R. H.	351F56
	SUB ASS'Y No outside trim			L. H.	351F57
	1 3/8", 1 3/4", 2 1/4" Doors	Less do	gging	R. H.	351F58
	ED7400			L. H.	351F59
	With outside operator trim	With do	gging	R. H.	351F60
	1 ³ /4* Doors ED7400			L. H.	351F61
	207400	Less do	gging	R. H.	351F62
				L.H.	351F63
	With outside operator trim	With do	aging	R. H.	364F82
	21/4" Doors			L.H.	364F83
	ED7400	Less do	aaina	R. H.	364F84
	and the second se	2000 00 88.18		L.H.	364F85
- 1	With lever handle trim With dogg		aaioa		364F90
	1 ³ /4" Doors			L. H.	364F91
	ED7401	Less dogging			364F92
		Less do	gging	L. H.	364F92
9	CODEW DAOVET				
9	SCREW PACKET No Outside Trim ED7400			Door	329F75 269F91
	For Active & Inactive Cases 21/4* (4 each Sex Nuts & Bolts) 21/4* ED7400 13/4*			Door	270F01
			Door	269F92	
	(4 each Sex Nuts & Bolts) 2 ¹ /4 ⁻ De			Door	270F02
10	TOP ROD (regularly furnish	ned)			393L13M67
11	TOP LATCH COVER				351F73
12	DRIVE RIVET				352F02
13	TOP ROD CONNECTOR S	SUB ASS	Y		351F98
14	ANCHOR				361F30
15	TOP LATCH SUB ASS'Y (complete top latch less com	ver)			351F85
16	TOP STRIKE (includes scre	ews)			352F05
17	CROSSBAR Regularly 3 unless other	1 ¹¹ /16" lor rwise spe	ng. cified		141L59
18	INACTIVE CASE	With do	gging	R. H.	269F73
	SUB ASS'Y	00.00		L. H.	269F74
		Less do	ogging	R. H.	269F75
	2000 0			L. H.	269F76
19	WRENCH				123F53

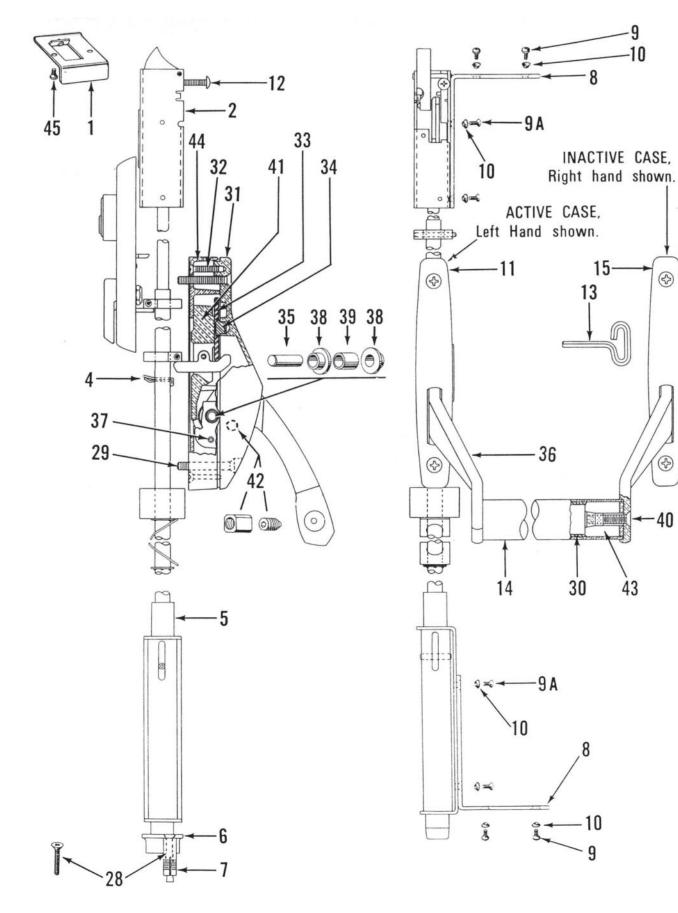
PART NO. ITEM PART NAME and DESCRIPTION 361F91 FLUSH BOTTOM STRIKE 20 (includes screws and anchor) **REINFORCING TUBE Specify length** 141L54 21 COVER only 269F33 22 With dogging R. H. L. H. 269F34 269F35 Less dogging 351F50 With bottom rod 23 ACTIVE CASE only Without bottom rod 351F51 351F55 24 SLIDE SUB ASS'Y 269F54 25 BUTTON 26 LEVER PIVOT 269F48 #59-040-187-05-0750 ROLLPIN 228F80 27 269F47 28 NYLINER 269F49 BUSHING 29 DOGGING DEVICE SUB ASS'Y 321F90 30 269F32 31 LEVER R. H. L. H. 269F31 5/16-24 UNF-2A x 11/2" FLAT HEAD SOCKET 261F31 32 MACHINE SCREW 378F74 TENON SUB ASS'Y 33 "10-32 x 7/16" PHIL FLAT H'D UND'CUT MACH. SCREW 351F52 34 365F00 35A SLIDE EXTENSION SUB ASS'Y 13/4" Door For Grip or Pull Trim 21/4" Door 365F01 13/4" Doors only 365F03 35B For Lever Handle Trim - Specify hand **BOTTOM LATCH only** 351F86 36 351F80 #79-032-156-0937 ROLLPIN (in frame) 37 #79-032-156-0562 ROLLPIN (in latch) 228F68 38 351F87 39 LATCH LINK 351F88 40 BOTTOM LATCH BACKPLATE 41 SPRING 351F89 42 1/4-20 X 3/4" PHIL BINDING UNDERCUT MACH. SCREW 352F06 (Specify US19) 1/4-20 X 2" PHIL OVAL HEAD TAPPING SCREW 365F98 43 for Metal Doors #14 X 21/4" SLOTTED OVAL HEAD WOOD SCREW 352F07 for Wood Doors TOP LATCH only 351F79 44 284F97 45 #79-040-187-0875 ROLLPIN 351F82 46 TOP LATCH BACKPLATE 47 TOP LATCH SLIDE 351F83 351F84 48 SPACER 49 1³/8" Door Thickness 101F73 SEX NUT only 1³/4" Door Thickness 101F74 101F75 21/4" Door Thickness 270F11 50 THROUGH BOLT

See page 8 for Inactive Case component parts list.

"Apply grade EV Loctite (or equivalent) to threads.



ED7000 Owner's Manual



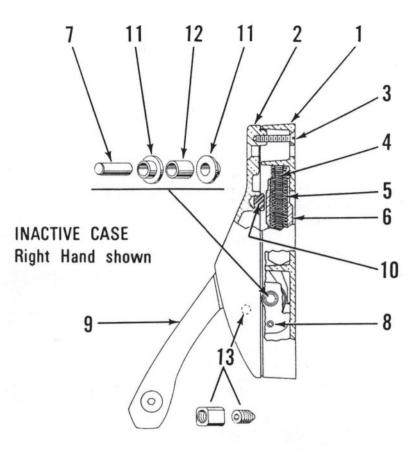
Corbin 2

TEM	PART NA	ME and DESCR	IPTION		PART NO.	Ŀ
1	TOP STRIKE	Regular		а. С	183F85	
	SUB ASS'Y includes screws	Reveal Depth	5 ¹ /2" 1	To 8"	213F10	Γ
	Includes sciews		Under	5 ¹ /2"	213F11	L
2	TOP LATCH	for door heights	6'4" to	8'6"	183F74	
	SUB ASS'Y (includes top rod)	for door heights	8'6" to	10'8"	183F75	
-						
						ŀ
						- F
						l
		UP LEASE IN			1.19	
				-		ŀ
		a contains?				
4	COTTER PIN			3	269F04	
5	LOWER BOLT SU	B ASS'Y (include	es botto	m rod)	305F72	
6	BOTTOM STRIKE	(includes screws	s and ar	nchors)	123F22	
7	ANCHOR				361F30	- 1
8	MOUNTING BRAC	CKET			122F18	T
9	#10-32 NF-2A X 7/16" UNDERCUT MACHIN			. Calab	351F52	
9A	#10-32 NF-2A X 1/4"			y finish	269F09	
9A	UNDERCUT MACHIN				2091-09	
10	LOCK WASHER 8	2º external c'sin	k type		269F05	ļ
11	ACTIVE CASE	With dog		R. H.	291F52	ŀ
	SUB ASS'Y			L. H.	291F53	ł
		Less do	gging	R. H.	291F54	
				L.H.	291F55	ł
12	#10 00 ¥ 11/2 DU	TORX HEAD MACH	CODEN		282F35	

ITEM	PART NAME and	DESCRIPTION	1	PART NO.
13	WRENCH			123F53
14		31 ¹¹ /16" kong, erwise specified		141L59
15	*INACTIVE CASE	With dogging	R. H.	269F73
	SUB ASS'Y		L. H.	269F74
		Less dogging	R. H.	269F75
			L. H.	269F76
28	1/4-20NC-2A X 5/8" PHIL FLA	T HEAD MACH. SC	REW	220F75
29	1/4-20NC-2A X 13/4" PHIL OV	AL HEAD MACH. S	CREW	249F33
30	REINFORCING TUBE Sp	ecify length		141L54
31	COVER only	With dogging	R. H.	269F33
			L. H.	269F34
		Less dogging		269F35
32	#10-32 X 1" PHILLIPS FLAT H	EAD MACHINE SC	REW	291F57
33	STOP PLATE			291F49
34	BUTTON			291F54
35	LEVER PIVOT			269F48
36	LEVER		R. H.	269F32
			L. H.	269F31
37	#59-040-187-0750			228F80
38	BUSHING			269F49
39	NYLINER			269F47
40	5/16-24 UNF-2A X 11/2" FH SC	CKET MACH. SCR	EW	261F31
41	SLIDE SUB ASS'Y			293F18
42	DOGGING DEVICE SUB	ASS'Y		321F90
43	TENON SUB ASS'Y			378F74
44	CASE only. For active and inactive su	ub-assemblies		269F42
45	#8-32NC-2A X ³ /8" PHILLIPS MACHINE SCREW	FLAT HEAD UNDE	RCUT	269F08

*See page 8 for Inactive Case component parts list.

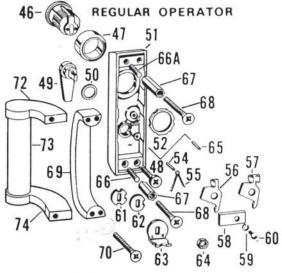
ED7800



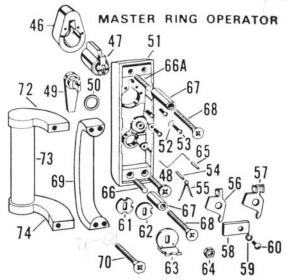
ITEM	PART NAME an	d DESCRIPTION	N	PART NO.
1	INACTIVE CASE only			269F42
2	COVER	With dogging	R. H.	269F33
			L. H.	269F34
		Less dogging		269F35
3	#10-32 X 1" PHILLIPS FLAT H	EAD MACHINE SC	REW	291F57
4	INNER SPRING	269F60		
5	OUTER SPRING			269F57
6	SLIDE			269F41
7	LEVER PIVOT			269F48
8	#59-040-187-0750 ROL	LPIN		228F80
9	LEVER		R. H.	269F32
			L. H.	269F31
10	BUTTON			269F54
11	BUSHING			269F49
12	NYLINER			269F47
13	DOGGING DEVICE			321F90



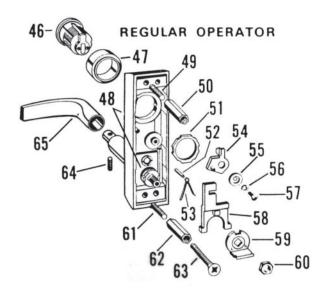
0355, 0357, 0455, 0456, 0457



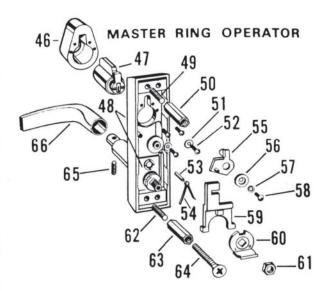
ITEM	PAF	RT NAME and DESCRIPTIC	N	PART NO
46	CYLINDER	ASSEMBLY	A	s Catalogeo
47	CYLINDER	COLLAR		134F05
48	1/4-20 X 3/8" PH	HIL. BINDING HEAD MACHINE S	CREW	352F06
49	HANDLE LE	VER		122F64
50	SPACER WA	ASHER (NYLON)		122F63
51	CASE			363F05
52	HEX NUT			129F84
54	ROLLPIN (#	79-028-125-0500 ST'D)		228F51
55	SPRING-LC	OCKING LEVER		122F59
56	LOCKING L	EVER for 4163, 4168, 693, 6	598	122F57
57	LOCKING L	EVER for 4161, 691		122F56
58	PLATE			362F91
59	#10 LIGHT S	SPRING WASHER		306F07
60	#10-24 X 5/16*	PHIL. ROUND HEAD MACHINE S	SCREW	306F06
61	LOCKING H	UB for 4163, 693		122F61
62	LOCKING H	UB for 4161, 4168, 691, 698	3	122F60
63	LIFTING LE			185F55
64	JAM NUT			184F94
65	ROLLPIN (#	79-028-125-0343)		228F49
66	STUD			173F69
66A	STUD			140F52
67	NUT			362F49
68	SCREW			352F06
69	PULL SA			404F57
70	SCREW	for 13/4" dr 1/4-20 X 25/8" OH	IMS-PH	285F33
	PACKET	for 21/4" dr 1/4-20 X 31/8" Of	IMS-PH	222F94
1	Ś			
72	BRACKET T	OP	R. H.	362F98
			L. H.	362F99
73	GRIP			328F80
74	BRACKET B	MOTTOM	R. H.	363F02
			L. H.	363F03



ITEM	PAR	T NAME and DESCRIPTI	ON	PART NO.
46	CYLINDER A	SSEMBLY (for Master Rin	ng Cyl.) A	s Cataloged
47	MASTER RI	NG CYLINDER	A	s Cataloged
48	1/4-20 X 3/4" PH	ILLIPS BINDING HEAD MACH	INE SCREW	352F06
49	HANDLE LE	VER		122F64
50	SPACER WA	SHER (NYLON)		122F63
51	CASE			363F07
52	WASHER			122F24
53	#6-32 X 5/8" RC	UND HEAD MACHINE SCREW	4	268F84
54	ROLLPIN (#7	79-028-125-0500 ST'D)		228F51
55	SPRING-LO	CKING LEVER		122F59
56	LOCKING LEVE	R for MR4163, MR4168, MR69	3, MR698	122F57
57	LOCKING LE	VER for MR4161, MR691		122F56
58	PLATE			362F91
59	#10 LIGHT S	PRING WASHER		306F07
60	#10-24 X 5/16*	PHIL. ROUND HEAD MACHINI	E SCREW	306F06
61	LOCKING H	UB for MR4163, MR693		122F61
62	LOCKING H	UB for MR4161, MR4168, MR6	91, MR698	122F60
63	LIFTING LEV	/ER		185F55
64	JAM NUT			184F94
65	ROLLPIN (#	79-028-125-0343)		228F49
66	STUD			173F69
66A	STUD			140F52
67	NUT			362F49
68	SCREW			352F06
69	PULL SA			404F57
70	SCREW	for 13/4" dr 1/4-20 X 25/8" (DHMS-PH	285F33
	PACKET	for 21/4" dr 1/2-20 X 31/8"	OHMS-PH	222F94
	and an and a			3 -
72	BRACKET T	OP	R. H.	362F98
			L. H.	362F99
73	GRIP			328F80
74	BRACKET B	OTTOM	R. H.	363F02
20.2 40.			L. H.	363F03



TEM	PART NAME and DESCRIPTIC	NC	PART NO.
46	CYLINDER ASSEMBLY		As cataloged
47	CYLINDER COLLAR		134F05
48	CASE & TORQUE RELEASE	R.H.	364F38
	SUB ASSY	L.H.	364F39
		R.H.	364F36
		L.H.	364F37
49	STUD		140F52
50	NUT		173F72
51	HEX NUT		129F84
52	ROLLPIN		228F51
53	SPRING - LOCKING LEVER		122F59
54	LOCKING LEVER	for x455	365F53
		for x457	365F54
55	WASHER		364F22
56	#10 LIGHT SPRING WASHER		306F07
57	#10-24 X 5/16" PHIL ROUND HEAD M	ACH. SCREW	364F17
58	LOCKING SLIDE		364F27
59	LIFTING LEVER		364F30
60	JAM NUT		184F94
61	STUD		140F52
62	NUT		173F72
63	SCREW PACKET		363F67
64	SET SCREW		262F89
65	HANDLE LEVER	C4 / C4M	152F17
		D4 / D4M RHR	324F09
		D4 / D4M LHR	324F10
	KNOB	B5M	580F31
		G6M	580F30



ITEM	PART NAME and DESCRIPTION		PART NO.
46	CYLINDER ASSEMBLY (for Master Ring C		As cataloged
47	MASTER RING CYLINDER		As cataloged
48	CASE & TORQUE RELEASE	R.H.	364F38
	SUB ASSY	L.H.	364F39
		R.H.	364F36
		L.H.	364F37
49	STUD		140F52
50	NUT		173F72
51	WASHER		122F24
52	#6-32 X 5/8" RHMS		268F84
53	ROLLPIN		228F51
54	SPRING - LOCKING LEVER		122F59
55	LOCKING LEVER	for x455	365F53
		for x457	365F54
56	WASHER		364F22
57	#10 LIGHT SPRING WASHER		306F07
58	#10-24 X 5/16" PHIL ROUND HEAD MACH	. SCREW	364F17
59	LOCKING SLIDE		364F27
60	LIFTING LEVER		364F30
61	JAM NUT		184F94
62	STUD		140F52
63	NUT		173F72
64	SCREW PACKET		363F67
65	SET SCREW		262F89
66	HANDLE LEVER	C4 / C4M	152F17
		D4 / D4M RHR	324F09
		D4 / D4M LHR	324F10
	KNOB	B5M	580F31
		G6M	580F30

TO CONVERT INCHES TO MILLIMETERS: MULTIPLY BY 25.4

INCHES:		METRIC:	[INCHES:		METRIC:
Decimal	Fraction	Millimeters		Decimal	Fraction	Millimeters
.03125	1/32	.794		.53125	17/32	13.494
.0625	1/16	1.588	[.5625	9/16	14.288
.09375	3/32	2.381		.59375	19/32	15.081
.125	1/8	3.175	[.625	5/8	15.875
.15625	5/32	3.969		.65625	21/32	16.669
.1875	3/16	4.763		.6875	11/16	17.463
.21875	7/32	5.556		.71875	23/32	18.256
.25	1/4	6.350		.75	3/4	19.050
.28125	9/32	7.144		.78125	25/32	19.844
.3125	5/16	7.938		.8125	13/16	20.638
.343375	11/32	8.731		.6875	27/32	21.431
.375	3/8	9.525		.875	7/8	22.225
.40625	13/32	10.319		.90625	29/32	23.019
.4375	7/16	11.113		.9375	15/16	23.813
.46875	15/32	11.906		.96875	31/32	24.606
.5	1/2	12.70		1.0	1	25.40

TO CONVERT MILLIMETERS TO INCHES: MULTIPLY BY .0394



In U.S.

Corbin Russwin Architectural Hardware 225 Episcopal Road Berlin, CT 06037 Phone: 800-543-3658 Fax: 800-447-6714 corbinrusswin.com

In Canada

ASSA ABLOY Door Security Solutions Canada 160 Four Valley Drive Vaughan, Ontario Canada L4K 4T9 Phone: 800-461-3007 Fax: 905-738-2478 www.assaabloy.ca

For more information regarding Corbin Russwin Locksets, Exit Devices, Door Controls and Key Systems, contact your authorized Corbin Russwin Distributor or Sales Representative.

Corbin Russwin and Design® is a registered trademark of Corbin Russwin, Inc, an ASSA ABLOY Group company. Other products' brand names may be trademarks or registered trademarks of their respective owners and are mentioned for reference purposes only. These materials are protected under US copyright laws. All contents current at time of publication. Corbin Russwin, Inc., an ASSA ABLOY Group company reserves the right to change availability of any item in this catalog, its design, construction, and/or its materials. Copyright © 1997, 2009 Corbin Russwin, Inc., an ASSA ABLOY Group company. All rights reserved. Reproduction in whole or in part without the express written permission of Corbin Russwin, Inc. is prohibited.

ASSA ABLOY is the global leader in door opening solutions, dedicated to satisfying end-user needs for security, safety and convenience.