UHO Series Outdoor Camera Housing

www.boschsecurity.com





The UHO series housings are smartly styled housings, for outdoor use. These housings are both costcompetitive and installer-friendly. Models are available for use with 24 VAC, 115 VAC, and 230 VAC cameras, to fit a wide range of applications.

Functions

Easy installation

The unique, hinged, side-opening design provides easy installation of all camera/lens combinations, and allows access to most camera and lens controls when the housing is mounted. Power, video, and lens control cabling can be routed through liquid-tight fittings in the bottom rear of the housing, or for even better cable management, via the feed-through entry holes in the base. Mounting holes in the base permit installation to a wide range of pan/tilts, adjustable heads, and various camera mount brackets.

Flexible

External 4-pin and BNC connectors for power and video, located in the rear end cap, are also available on 24 VAC and 230 VAC models. These aluminum-constructed housings are available with a factory-installed heater and blower. The heater maintains the internal temperature of the housing in cold temperature conditions as low as -40 °C (-40 °F). In combination with a permanent low-power window

- Protects camera/lens combinations up to 262 mm (10.32 inch) length
- Hinged side opening for easy installation and camera setup
- ▶ IP66, NEMA-4X enclosure rating
- Strong aluminum construction
- Sunshield included

defroster and a continuous-duty blower, the unit minimizes fogging in high humidity locations, and extends the temperature limits. Sunshields are included on all outdoor models.

Dinion ready

All models support installation of Dinion style cameras with fixed focal, varifocal, or up to a 15x motorized zoom lens.

Secure

For increased security, the units come with tamperresistant screws for the locking clasps to prevent illegitimate access to the housing contents.

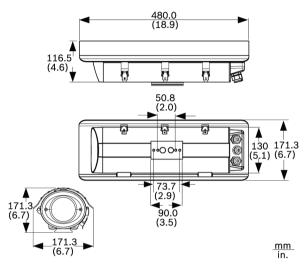
Rugged

With a sleek design that meets IP 66 and NEMA-4X enclosure standards, the UHO Series Housings are the optimal solution for protecting your video surveillance equipment from adverse elements.

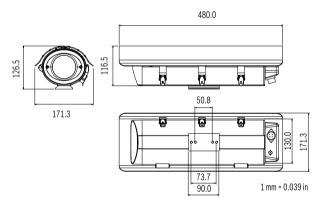
Certifications and approvals		
Safety	acc. to EN 60950-1 (CE) acc. to UL 2044-1; CAN/CSA C 22.2 no. 1-98	
Immunity	acc. to EN 50130-4 (CE)	
Emission	acc. to EN 55022 class B (CE) acc. to EN 61000-3-2 (CE); EN 61000-3-3 (CE) acc. to FCC CFR 47 Part 15, Class B	

Region	Certification	
Europe	CE	UHO-HGS
	CE	UHO-HGS-50x

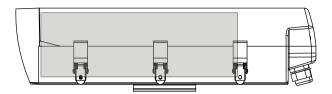
Installation/configuration notes

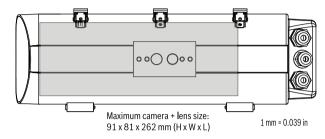


Dimensions in mm for UHO-HGS-10, UHO-HBGS-10, UHO-HGS-50, UHO-HBGS-50 and UHO-HBGS-60 housings outdoor units



Dimensions in mm for UHO-HBPS-10, UHO-HPS-50 and UHO-HBPS-50 housings outdoor units





Dimensions in mm for all models, maximum internal usable space available (based on camera/lens size)



Notice

Allowance is provided for wiring and connector space requirements

Technical specifications

Electrical/Mechanical

Rear fitting	1x
cable diameter	4.0 to 7.0 mm (0.16 to 0.28 in)
models	UHO-HGS-10, UHO-HBGS-10, UHO-HGS-50, UHO-HBGS-50, UHO-HBGS-60
Rear fittings	2x
cable diameter	6.5 to 10.5 mm (0.26 to 0.42 in)
models	UHO-HGS-10, UHO-HBGS-10, UHO-HGS-50, UHO-HBGS-50, UHO-HBGS-60
Bottom feeds	2x
cable diameter	4.0 to 7.0 mm (0.16 to 0.28 in)
models	UHO-HGS-10, UHO-HBGS-10, UHO-HGS-50, UHO-HBGS-50, UHO-HBGS-60
Rear connector	1x
type	4-pin (power)
models	UHO-HBPS-10, UHO-HPS-50, UHO-HBPS-50
Rear connector	1x
type	BNC (video)
models	UHO-HBPS-10, UHO-HPS-50, UHO-HBPS-50
Window	3 mm (0.12 in) glass
Locking clasps	Tamper-resistant screws provided

Camera power ratings	10 model: 24 VAC, 50/60 Hz, 2 A 50 model: 230 VAC, 50 Hz, 0.21 A 60 model: 120 VAC, 60 Hz, 0.4 A
Camera mounting	Removable camera/lens tray, mounted with two screws
Max camera + lens size (H x W x L)	91 x 81 x 262 mm (3.6 x 3.2 x 10.3 in)
Construction	Aluminum casing, neoprene gaskets, all stainless steel hardware
Dimensions	See drawings
Weight	
UHO-HBG-10,	3.1 kg (6.8 lb)
UHO-HBG-50,	3.1 kg (6.8 lb)
UHO-HPS-50	3.1 kg (6.8 lb)
all others	3.2 kg (7.1 lb)
Mounting	2 x pair of tapped holes
thread	1/4-20
inner pair	50.8 mm (2.0 in) center spread
outer pair	73.7 mm (2.9 in) center spread
Color	Gray

Environmental

Operating temperature (with fixed lens)*	External: -40 °C to +50 °C (-40 °F to +122 °F)	
	Internal: -20 °C to +55 °C (-4 °F to +131 °F)	
Operating temperature (with zoom lens)*	External: -30 °C to +50 °C (-22 °F to +122 °F)	
	Internal: -10 °C to +55 °C (+14 °F to +131 °F)	
Enclosure protection	IP66, NEMA-4X	
* With heater/blower accessories installed		

Ordering information

UHO-HGS-10 Outdoor Housing

for camera/lens up to 262 mm (10.3 in.), 24 VAC, 50/60 Hz, heater, sunshield, feed-through cabling Order number **UHO-HGS-10**

UHO-HBGS-10 Outdoor Housing

for camera/lens up to 262 mm (10.3 in.), 24 VAC, 50/60 Hz, heater, blower, sunshield, feed-through cabling

Order number UHO-HBGS-10

UHO-HBPS-10 Outdoor Housing

for camera/lens up to 262 mm (10.3 in.), 24 VAC, 50/60 Hz, heater, blower, sunshield, outside BNC connector and outside power connector Order number **UHO-HBPS-10**

UHO-HGS-50 Outdoor Housing

for camera/lens up to 262 mm (10.3 in.), 230 VAC, 50/60 Hz, heater, sunshield, feed-through cabling Order number **UHO-HGS-50**

UHO-HBGS-50 Outdoor Housing

for camera/lens up to 262 mm (10.3 in.), 230 VAC, 50/60 Hz, heater, blower, sunshield, feed-through cabling

Order number UHO-HBGS-50

UHO-HPS-50 Outdoor Housing

for camera/lens up to 262 mm (10.3 in.), 230 VAC, 50/60 Hz, heater, sunshield, outside BNC connector and outside power connector Order number **UHO-HPS-50**

UHO-HBPS-50 Outdoor Housing

for camera/lens up to 262 mm (10.3 in.), 230 VAC, 50/60 Hz, heater, blower, sunshield, outside BNC connector and outside power connector Order number **UHO-HBPS-50**

UHO-HBGS-60 Outdoor Housing

for camera/lens up to 262 mm (10.3 in.), 120 VAC, 60 Hz, heater, blower, sunshield, feed-through cabling Order number **UHO-HBGS-60**

Accessories

LTC 9215/00 Mount

Wall mount for LTC/HSG 948x, HSG9583 and UHI/UHO housings

Order number LTC9215/00

LTC 9215/00S Mount

Short wall mount for LTC/HSG 948x, HSG9583 and UHI/UHO housings Order number LTC9215/00S

LTC 9219/01 J-Mount

Feed-through J- mount for LTC/HSG 948x, HSG9583 and UHI/UHO housings Order number LTC9219/01

HAC-TAMP01 Tamper Switch

Tamper switch kit for HSG and UHI/UHO series enclosures Order number **HAC-TAMP01**

Represented by:

Americas:

Americas: Bosch Security Systems, Inc. 130 Perinton Parkway Fairport, New York, 14450, USA Phone: +1 800 289 0096 Fax: +1 585 223 9180 security.sales@us.bosch.com www.boschsecurity.us

Europe, Middle East, Africa: Bosch Security Systems B.V. P.O. Box 80002

P.O. Box 80002 5617 BA Eindhoven, The Netherlands Phone: + 31 40 2577 284 Fax: +31 40 2577 330 emea.securitysystems@bosch.com www.boschsecurity.com

@ Bosch Security Systems 2013 | Data subject to change without notice 2074805515 | en, V1, 04. Oct 2013

Asia-Pacific:

Asia-Pacific: Robert Bosch (SEA) Pte Ltd, Security Systems 11 Bishan Street 21 Singapore 573943 Phone: +65 6571 2808 Fax: +65 6571 2609 apr.securitysystems@bosch.com www.boschsecurity.asia

China:

China: Bosch (Shanghai) Security Systems Ltd. 201 Building, No. 333 Fuquan Road North IBP Changning District, Shanghai 200335 China Phone +86 21 22181111 Fax: +86 21 22182398 www.bacsbecurity.com.cn www.boschsecurity.com.cn

America Latina:

America Latina: Robert Bosch Ltda Security Systems Division Via Anhanguera, Km 98 CEP 13065-900 Campinas, Sao Paulo, Brazil Phone: +55 19 2103 2860 Fax: +55 19 2103 2862 Iatam.boschsecurity@bosch.com www.boschsecurity.com