

ALARM LOCK 345 Bayview Avenue, Amityville, New York, U.S.A. 11701 For Sales and Repairs 1-800-ALA-LOCK • For Technical Service 1-800-645-9440 Fax: 631-789-3383 • info@alarmlock.com *Note: Technical Service is for security professionals only*

ALARM LOCK Tech Support



Date: Thursday, August 07, 2014

Subject: Ordering Options, What's in the Box, Internal View of Major Components


Models: Model 715 Delayed Egress Panic Lock

ORDERING OPTIONS
A ALARMED EMERGENCY EXIT
The Alarm Lock Model 715 <i>Delayed Egress Panic Lock</i> is available in 2 lengths: Part Number: 715x28x88 has an overall length (Dimension A) of 33"

Part Number: **715x28x88** has an overall length (Dimension A) of 33" Part Number: **715x28x88x48** has an overall length (Dimension A) of 44- $\frac{7}{8}$ " Both model numbers listed above can be cut down to the same minimum length. Minimum cut length (Dimension A) = 29- $\frac{1}{2}$ "

A standard RIM type cylinder is required but not included. Alarm Lock part number **CER-KD** (pictured at right) is recommended. If the installation requires keyed access from the outside of the door; a second RIM type cylinder can be installed into the door.






ALARM LOCK 345 Bayview Avenue, Amityville, New York, U.S.A. 11701 For Sales and Repairs 1-800-ALA-LOCK • For Technical Service 1-800-645-9440 Fax: 631-789-3383 • info@alarmlock.com *Note: Technical Service is for security professionals only*






ALARM LOCK 345 Bayview Avenue, Amityville, New York, U.S.A. 11701 For Sales and Repairs 1-800-ALA-LOCK • For Technical Service 1-800-645-9440 Fax: 631-789-3383 • info@alarmlock.com

Note: Technical Service is for security professionals only





ALARM LOCK 345 Bayview Avenue, Amityville, New York, U.S.A. 11701 For Sales and Repairs 1-800-ALA-LOCK • For Technical Service 1-800-645-9440 Fax: 631-789-3383 • info@alarmlock.com *Note: Technical Service is for security professionals only*

Paperwork:

- Model 715 Parts List: WI1091
- Model 715 Installation and Operating Instructions: P5708A
- Model 715 Installation template: P5709A
- Model 715 Option 88 External Siren Instructions: WI642
- 700 Series Addendum: WI2018
- A separate caution label stating, "Do Not Connect Battery Before AC" (LA1319)