## **Troubleshooting:**

No sound

- · Check to make sure polarity is correct
- . Make sure the maximum distance of the UTP does not exceed the maximum range of the balun
- Make sure all connections are snugly in place
- Make sure the RJ-45 connector is wired according to T568B wiring standards

# **Specifications:**

			Standard Baluns		Snap-in Baluns	
			MAE-P115-01Q	MAE-P215-01Q	MAE-P127-02Q	MAE-P227-02Q
Audio	Signal Type		Analog	Digital	Analog	Digital
	Max. range		5,900 (1800m)	590' (180m)	4,920' (1500m)	590' (180m)
	Bandwidth		20Hz to 20Khz	DC to 25Mhz	60Hz to 20KHz	DC to 25Mhz
	Maximum input		1vp~p			
	Insertion loss		0.6 dB	0.3 dB	1.0 dB	1.0 dB max.
	Return loss		6.0 dB	25.0 dB	-15.0 dB	-15.0 dB
	Common mode rejection		94.0 dB at 1Khz	42.0 dB at 1Khz	50.0 dB at 1Khz	60.0 dB at 1Khz
	Power		No power required for audio			
Connections	Wire type		UTP (unshielded twisted pair)			
	Wire category		20 - 24 AWG @ screwless terminal blocks			
			Cat2 or better, Cat5 ideal, Cat6 improves range			
	Connectors	In	Gold-plated RCA			
		Out	Terminal block		RJ-45 Connector (pin 7-, pin 8+)	
	Impedance	In	10K <b>Ω</b>	75 Ω	10ΚΩ- 100ΚΩ	75 <b>Ω</b> s
		Out	100 Ω	100 Ω	100Ω - 600Ω	100 <b>Ω</b> s
Other	Dimensions		2 <sup>1</sup> / <sub>4</sub> " x <sup>5</sup> / <sub>8</sub> " x <sup>9</sup> / <sub>16</sub> " (57 x 16 x 14 mm) 2" x <sup>7</sup> / <sub>8</sub> " x <sup>3</sup> / <sub>4</sub> " (51 x 22 x 19 mm)			
	Max. humidity		95%			
	Temperature Range		32° ~ 131° F (0° ~ 55° C)			
	Case		ABS plastic			

WARRANTY This SECO-LARM product is warranted against defects in material and workmanship while used in normal service for a period of one (1) year from the date of sale to the original consumer customer. SECO-LARM's obligation is limited to the repair or replacement of any defective part if the unit is returned, transportation prepaid, to SECO-LARM. This Warranty is void if damage is caused by or attributed to acts of God, physical or electrical misuse or abuse, neglect, repair, or alteration, improper or abnormal usage, or faulty installation, or if for any other reason SECO-LARM determines that such equipment is not operating properly as a result of causes other than defects in material and workmanship. The sole obligation of SECO-LARM, and the purchaser's exclusive remedy, shall be limited to replacement or repair only, at SECO-LARM's option. In no event shall SECO-LARM be liable for any special, collateral, incidental, or consequential personal or property damages of any kind to the purchaser or anyone else.

NOTICE: The information and specifications printed in this manual are current at the time of publication. However, the SECO-LARM policy is one of continual development and improvement. For this reason, SECO-LARM reserves the right to change specifications without notice. SECO-LARM is also not responsible for misprints or typographical errors. Copyright © 2009 SECO-LARM U.S.A., Inc. All rights reserved. This material may not be reproduced or copied, in whole or in part, without the written permission of SECO-LARM.

### SECO-LARM® U.S.A., Inc.

16842 Millikan Avenue, Irvine, CA 92606 Tel: 800-662-0800 / 949-261-2999 Fax: 949-261-7326 Website: www.seco-larm.com E-mail: sales@seco-larm.com





# **MANUAL**

Passive Digital and Analog Audio Baluns



MAE-P115-01Q Analog Audio Balun (standard)

MAE-P215-010 Digital Audio Balun (standard)



MAF-P127-020 Analog Audio Balun (snap-in)

MAE-P227-020 Digital Audio Balun (snap-in)

The ENFORCER Passive Audio Baluns are the quick, low-cost way to connect audio devices at greater distances than traditional audio cabling methods. The audio baluns work in pairs to allow digital and analog audio signals to be transmitted over low-cost Cat5e/6 unshielded twisted pair (UTP) cable instead of costly coax cable.

- Passive operation No external power required
- Uses low-cost Cat5e/6 cable instead of costly coax cables
- · Small size for easy installation

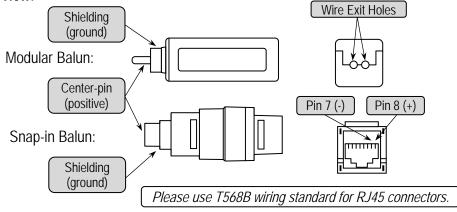
- High immunity from interference Built-in impedance coupled device and noise filter
- Gold-plated connector for longer life and better reliability
- Limited lifetime warranty





NOTE: Audio baluns are designed to work with either digital or analog signals. These signals are not interchangeable. Analog audio baluns <u>must</u> be used with analog signals and digital audio baluns <u>must</u> be used with digital signals.

#### Overview:



#### Installation:

**NOTE:** Audio baluns are connected in pairs. One connects to the audio source RCA output connector, and the other connects to the audio destination RCA input connector.

- Make sure the maximum distance between the audio source and destination does not exceed the maximum range of the audio baluns.
- Run the UTP cable from the audio source to where it will be connected to the destination. Follow the audio source's wiring instructions for information on how to safely run and hide this wire.
- Connect UTP cable to the two audio baluns.For standard baluns slide the cover off of the audio balun and connect two wires to the terminal block located inside the balun. See figure 1.

For the correct length of bare wire, see figure 3 on page 3. For snap-in baluns connect the RJ 45 plug according to T568B wiring standards as shown above.

NOTE: The baluns are polarity-sensitive. Observe correct polarity.

Figure 1 – Audio balun with cover removed



Figure 2 – Connecting Cat5e/6 Cable



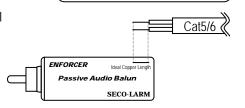
NOTE: Bare wires must not be exposed outside the audio baluns.

#### **ENFORCER PASSIVE AUDIO BALUN**

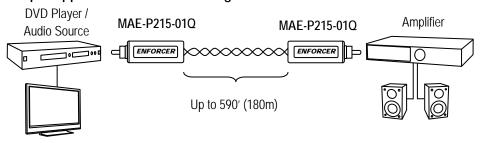
- 4. Plug the audio baluns into the RCA connectors on the source and destination.
- 5. Test the connection by powering up the audio source and destination.
- Replace the covers on the audio baluns and make sure the wires exit through the two small holes on the back of the units.

# Figure 3 – Audio balun with cover removed

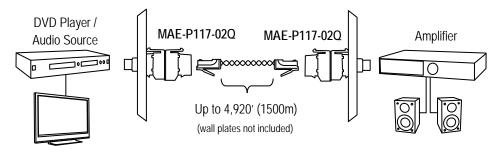
Expose ¼" copper wire of the UTP for connection to the balun. Use the "ideal copper length" guide on the balun.



# Sample Application #1: Standard Digital Audio Baluns



## Sample Application #2: Modular Snap-in Analog Audio Baluns



### Also available from **SECO-LARM**:

Composite Video Baluns Stereo PC Baluns

Component Video
Baluns with Audio or
IR Transmission

HDMI over Cat5e/6









MVE-PB010Q (shown)

SECO-LARM U.S.A.. Inc

MAE-P317-01Q (shown) MVE-PC015-5Q (shown)

MVE-AH010Q