## TECH MEMO

## **4900 Series Deadlatch - Faceplate Additions**

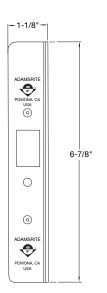
www.adamsrite.com

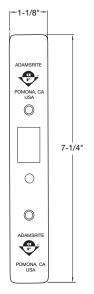
For many years, aluminum entrance manufacturers Kawneer and Tubelite have purchased MS deadbolts and installed them with their own custom-sized faceplate. While the standard MS preparation is 1" x 6-7/8", Kawneer uses a 1-1/8" X 6-7/8" faceplate (in pairs only) and Tubelite a 1-1/8" x 7-1/4". This creates a challenge when retrofitting a 4900 Series Deadlatch into these doors.

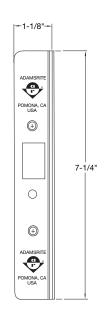
**SW08001** 06-13-2008

The kits listed below include a 4900 faceplate dimensioned to cover these non-standard preparations.

Description - Kawneer Faceplates	Dimension	Part number
Bronze Faceplate Radius with weatherstrip	1-1/8" x 6-7/8"	24-0140-313
Aluminum Faceplate Radius with weatherstrip	1-1/8" x 6-7/8"	24-0140-628
Description - Tubelite Faceplates		
Description - Tubelite Faceplates		
Bronze Faceplate - Flat or Beveled Doors	1-1/8" x 7-1/4"	24-0144-01-313
Black Faceplate - Flat or Beveled Doors	1-1/8" x 7-1/4"	24-0144-01-335
Aluminum Faceplate - Flat or Beveled Doors	1-1/8" x 7-1/4"	24-0144-01-628
Bronze Faceplate - Radius with weatherstrip	1-1/8" x 7-1/4"	24-0144-03-313
Black Faceplate with - Radius with weatherstrip	1-1/8" x 7-1/4"	24-0144-03-335
Aluminum Faceplate – Radius with weatherstrip	1-1/8" x 7-1/4"	24-0144-03-628







Kawaneer Radius Faceplate with weatherstrip

Tubelite Faceplate

Tubelite Faceplate with weatherstrip



Please contact your local distributor or our Customer Satisfaction team for price and delivery.