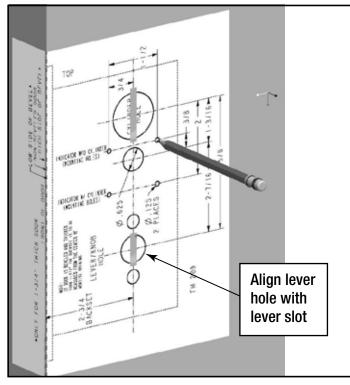
Mortise Lock Occupancy Indicators (without cylinder)

FM289 06/08 (617417890)

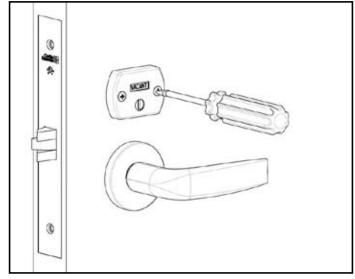
STEP 1

Mark holes using door marker (FM298)



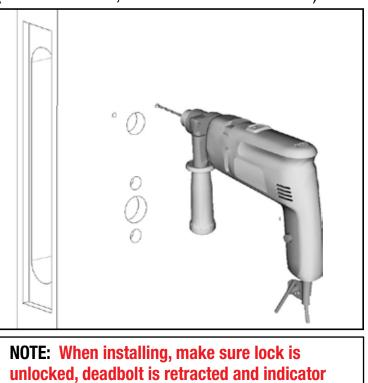
STEP 3

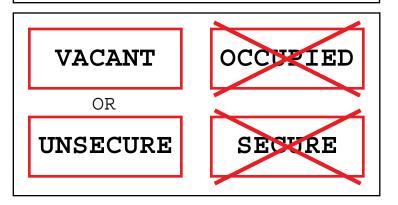
Install lock, then screw indicator onto door.



STEP 2

Drill two .125" diameter holes (where marked, thru inside door surface)





shows green window (unsecure / vacant)

ASSA ABLOY is the global leader in door opening solutions, dedicated to satisfying end-user needs for security, safety and convenience.



