

### **INDOOR EMERGENCY PHONES**

0

## **ETP-100EB – Flush Mounting Emergency Phone**

## Description

The **ETP-100EB** is an indoor, ADA-compliant hands-free Emergency Phone for use in locations such as: elevators, areas of rescue, stairwells, indoor controlled-access areas, senior citizen housing and correctional facilities.

#### **Features**

- Cast metal raised letter and Braille signage for ADA compliance
- Vandal resistant stainless steel faceplate and metal button
- Uses regular phone lines or PBX
- Phone line powered: no power supply or battery back-up needed
- · Push button once to call, then speak hands-free
- LED indicator for hearing impaired
- Built-in auto-dialer can dial two numbers: if first number doesn't answer or is busy, dials second number
- Auto-answer allows security to monitor and initiate calls with Emergency Phone
- Options available that offer the ability to automatically identify attendant of location of calling phone by recorded message and digital display

## **Specifications**

Construction: 12 gauge (2.8mm) #4 brushed stainless steel faceplate Dimensions: 9.5(241) W x 11.75 (298) H in(mm)

Wall Opening: 4.5(114) W x 7.5(191) H x 2.0(51) D in(mm)

Weight: 6 lbs. (2.7kg)

Mounting: Flush mounts (surface mount options available)

Communication: 2-way hands-free communication

Digit Capacity: Up to 18 digits, including pauses, for each of two phone numbers

Dialing Speed: Approximately 10 tones per second

Power Source: Phone line powered (requires 20mA at 24 v off-hook)

Connection: Parallel tip and ring connected to RJ11 connector for quick installation

Circuit Protection: Varistor lightening suppressed and full wave polarity guarded

Programming: Non-volatile EEPROM programming can be done from any telephone.

No battery back-up is needed

"On Time": Programmable from 1-4270 minutes in 1-minute increments

Wiring Requirements: 1 twisted-shielded pair

#### **Options & Accessories**

Voice Location Identifier: Model ETP-100EBV includes the capability to record a message identifying the

location of the call. Message is recorded and duration set during programming.

Auxiliary Input/Outputs: Add "AUX" to model number. Input allows unit to be activated by any device that

creates a contact closure. Two outputs can activate a strobe or light as well as

remotely control a door, CCTV or other device.

Mounting Sleeve: Use Model **MS-400** to mount flush into wall or **ETP-SM** to surface mount to the wall. 8-Line Consolidator: Model **EC-8** allows connection of up to 8 phones on one phone line while retaining

ability to call each phone individually. Can also create a closed system without need

for any phone lines.

Scream Detector: Scream Alert™, model **SA-1**, automatically activates phone upon hearing a scream

(requires AUX option).

Monitoring/Diagnostic Talk-A-Lert®, model ETP-TAL, automatically polls each Emergency Phone, reports

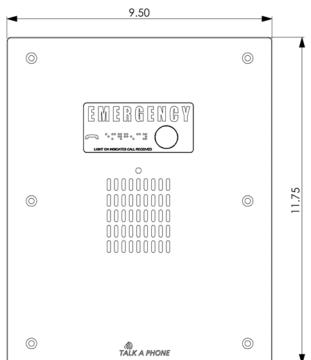
Software Package: incoming calls and keeps permanent records of all events.

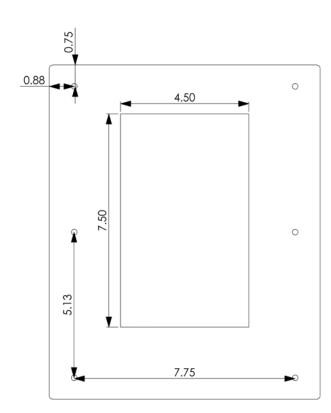
Copyright 2009 Talk-A-Phone Co. All rights reserved.

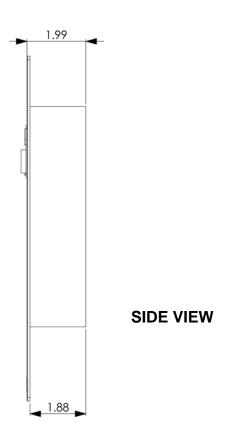
Rev. 7/17/09

# ETP-100EB - Flush Mounting Indoor Emergency Phone

# **Dimensions**







Copyright 2009 Talk-A-Phone Co. All rights reserved.