ED910 Series Exit Devices



Certification & Compliance:

- ANSI/BHMA A156.3, Grade 1
- Underwriters Laboratories (UL and CUL) Listed for accident hazard (panic) standard.
- All exit devices comply with life safety code NFPA 101

Professional Replacement Products

The ED910 and PEC910 exit devices are similar in function, yet different in form. The ED910 is a value exit device for everyday solutions whereas the PEC910 features a one-piece design with a patented permanent end cap – ideal for high traffic or high vandalism areas. Both products are BHMA Grade One certidfied and designed to replace or upgrade existing devices. Each also comes with an extended 10-year warranty.



Features:

Chassis - Stamped steel materials

Chassis Cover – Cast zinc

Door Type – Fits 1-3/4" (44.5 mm) doors standard.

Door Width – For 48" doors, can be cut for a minimum 43" door width. For 36" doors, can be cut for a minimum 31" door width.

Stile - 4-1/2" (144.30 mm) minimum

Mounting - Wood and machine screws furnished standard

Handing - Reversible

Dogging - Hex-type hold down

Finishes:

ВНМА	Arrow Equiv.	Finish	
689	AL	Aluminum (sprayed finish)	
630	32D	Satin Stainless Steel	
690	BRZ	Dark Bronze (sprayed finish)	

For 36" Door Widths:	Part No.		
Aluminum Finish (sprayed)	ED910-36.AL/PEC910-36.AL		
Satin Stainless Steel Finish	ED910-36.32D/PEC910-36.32D		
Dark Bronze Finish (sprayed)	ED910-36.BRZ/PEC910-36.BRZ		

For 48" Door Widths:	Part No.	
Aluminum Finish (sprayed)	ED910-48.AL	
Satin Stainless Steel Finish	ED910-48.32D	
Dark Bronze Finish (sprayed)	ED910-48.BRZ	

Latchbolt – Stainless steel

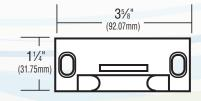
Rail Assembly – Powder coated steel, stainless steel optional

Warranty – Ten year warranty

Packaging – 4 units per master carton

Strike - Surfaced applied, nylon coated

ES90 Strike:



Parts:	Part No.	
Strike	ES90	
Screw Pack	ES9-201	
End Cap (aluminum)	ES9CAP.AL	
End Cap (dark bronze)	ES9CAP.BRZ	



PEC910 Series Exit Device

Professional Replacement Products







- Precision Install with template, built-in end cap & slide-in mounting
- Patented Permanent End Cap and template
- Seamless one-piece design

- 10-year limited warranty
- Works with all Arrow S1150 and S1250 trims
- All metal construction
- For 31" to 36" door widths













- Slotted hole in chassis allows exit device to slide into position
- **Bracket and slotted** screw holes allows free hands to complete install



Exit Device Trim:

Matching trim available to complement: cylindrical locks, mortise locks, exit devices, and alarms.

Functions:

Passage – Trim always operative.

Storeroom – Key retracts latch, key removable only when trim is locked.

Classroom – Key locks/unlocks trim.

Ordering Information:

Trim Type	Passage	Storeroom	Classroom	
Lever	SRX01	SRX82	SRX87	
Ball Knob	BD01	BD12	BD17	
Tudor Knob	TA01	TA12	TA17	
Plate	SF01	SF12	n/a	

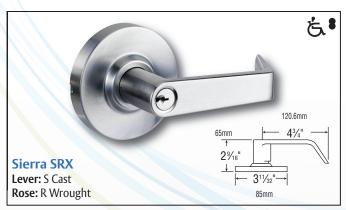
Finish:

Knobs: US3, US4, US10, US10B, US26D

Levers: US26D, US10B

Plate: AL, BRZ

Lever Trim:

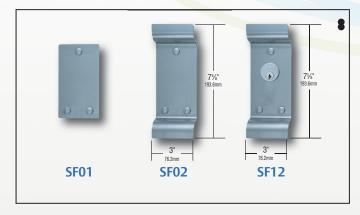


Knob Trim:





Plate Trim:



8 Available for small format interchangeable core.

