DKML MAGNETIC DOOR LOCKS ACCESS CONTROL



N899

DOORKI





holding force of 300 to 1200 lbs.



fail-safe to insure fire exit paths are unlocked during power outages



shear locks provide both a magnetic and mechanical connection offering superior locking strength



quick release pop button assures instant release when power to lock is removed

• Superior reliability, strength, and safety

- Fast and easy installation
- No residual magnetism
- Fail-safe operation assures that fire exit paths are unlocked during power outages
- MOV surge protection protects locks from transient voltage spikes
- No moving parts to wear out or break assures a long life cycle
- LED (R/G) lock status indicates if the lock is secured (green) or not secured (red)
- Built in time delay eliminates the need for costly add-on exit delay timers

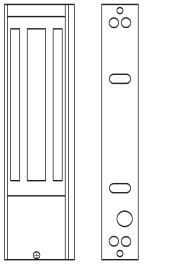
FEATURES

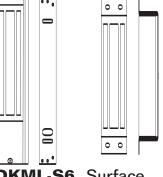
ACCESS CONTROL SOLUTIONS



DKML DOOR **MAGNETIC LOCKS**

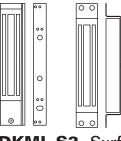
The DKML series of magnetic locks offers a wide range of high quality electro-magnetic locks and brackets to accomodate most of your access control door locking requirements. Most locks are available in both surface and mortise mounts and can be ordered with special options such as LED lock status indicators and a built-in timer for automatic lock reactivation after a preset time.





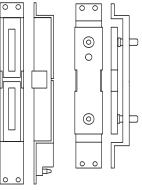
single: 9-7/8 x 1-7/8 x 1-1/32 98.7mm x 18.7mm x 26.1mm dual: 500mm x 18.7mm x 26.1mm

single: 9 x 1-1/2 x 1-1/16 228.6mm x 38.1mm x 27mm



DKML-S3 Surface 6-1/2 x 1-3/8 x 1-3/16 165mm x 34.9mm x 30.1mm

DKML-M3 Mortoise 7-31/32 x 1-3/8 x 1-3/16 202.4mm x 34.9mm x 30.1mm



DKSL-M20 10-5/8 x 1-3/8 x 1-1/4 269.8mm x 34.9mm x 31.7mm

dual:

General Specs		
Models	Lbs(force)	
DKML-S12 1200 surface mount only, interior use single or dual doors, bracket sets available		
available with LED/Relay status, Delay timer		
DKML-S6 600 surface mount, interior use single or dual doors, bracket sets available available with LED/Relay status, Delay timer		
DKML-M6 600 mortoise mount, interior use single doors only, bracket sets available available with LED/Relay status, Delay timer		
· · · · · · · · · · · · · · · · · · ·		

533.4mm x 73mm x 30.1mm

DKML-S3 surface mount	300
DKML-M3 mortise mount	300

DKSL-M20 2000 Shear Lock provides both a magnetic and mechanical connection mortoise mount, interior use only LED status and Relay contact adjustable armature plate

DOORKING. INC.

120 Glasgow Avenue, Inglewood, California 90301 U.S.A. Tel: 310-645-0023 FAX: 310-641-1586 www.doorking.com

@IDA

Electrical

all models: 12 or 24 VDC field selectable dkml-S12, dkml-S6: 500 ma@12v, 250 ma@24v dkml-M6: 480 ma@12v, 240 ma@24v dkml-S3, dkml-M3: 360 ma@12v, 180 ma@24v dksl-M20: start: 1000 ma@12v, 600 ma@24v hold: 500 ma@12v, 300 ma@24v

Relay contacts all locks: 30-Volt AC/DC, 500 ma maximum

Weight

dkml-S12-single:	10.5 lbs. (4.7kg)
dual:	20 lbs. (9.07kg)
dkml-S6-single:	4.5 lbs. (2.07kg)
dual:	9 lbs. (4.08kg)
dkml-M6:	4.5 lbs. (2.07kg)
dkml-S3:	2.6 lbs. (1.1kg)
dkml-M3:	2.6 lbs. (1.1kg)
dksl-M20:	4.6 lbs. (2.08kg)

Warranty

5 year limited factory warranty

Distributed by:

© 2006 All Rights Reserved. Product specifications may change without notice. Rev. 6/06 **MEMBER:**

DASMA

AFA American Fence









Shear locks provide both a magnetic and mechanical connection to assure superior locking performance When wired with fire alarms, magnetic locks immediately release the door that they are securing, assuring that fire exit paths are open

Advanced Features

with an extremely long life cycle

Magnetic locks have no moving parts to wear

out or break which assures a locking device

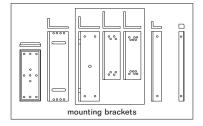
Vandal resistant electromagnetic locks are vandal resistant making them ideal for practically any application

Door controls - a full range of exit buttons

Most locks are available with an LED status indicator giving a visual indication as to whether the lock is secured or not

and door control devices provide easy

Mounting brackets available for the 1200 Lbs and 600 Lbs locks: armature housing and mounting backet, L bracket, bracket set of L and Z brackets with hardware, angle bracket, and spacer bar



DKML-S12 Surface single: 10-1/2 x 2-7/8 x 1-9/16 266.7mm x 73mm x 30.1mm 21x 2-7/8 x 1-9/16

DKML-S6 Surface 19-11/16 x 1-7/8 x 1-1/32

DKML-M6 Mortoise

exit capability