# Ultraline 7400, 7401 Electric Strikes









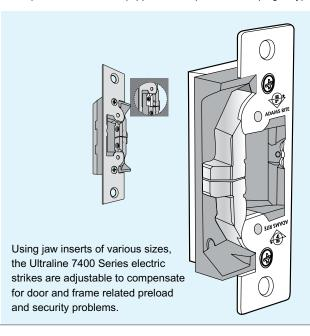


7400, 7401 Electric Strikes with 4-7/8" faceplates are designed for Adams Rite deadlatches or cylindrical locksets with 1/2" to 5/8" latchbolt projection. For use in aluminum jambs and stiles. Opens electrically under 35 lbs. of preload.

## **Function**

Remote electrical control of any door equipped with an Adams Rite 4500, 4700, or 4900 Series (or similar) Deadlatch or cylindrical (key-in-knob/lever) type lockset with 1/2" to 5/8" latchbolt projection. Electrical actuation unlocks strike jaw, releasing latchbolt so door can be opened without operating latch itself. Extremely compact mechanism fits into aluminum jamb (or opposing door) sections as shallow as 1-1/16". Direct upgrade for Adams Rite 7100 Electric Strikes.

This non-handed strike features an ultra-compact design and an adjustable stainless steel split-jaw with 1500 lbs. of holding force in fail-secure mode. The strike releases electrically with up to 35 lbs. of door "preload" (pressure exerted on doors by air conditioning systems, warping or misaligned hardware which can disable common electric strikes). Single solenoid operates on 12, 16, or 24 volt AC/DC power. Strikes are equipped with a quick connect plug-in type connector.



# **Specifications**

## FAIL-SAFE/FAIL-SECURE

Field selectable at time of installation.

## **CASE**

Approximately 1" x 3-3/8" x 1-1/16" deep.

#### STRIKE LIP

 Basic 7400 electric strike has lip of proper length for 1-3/4" thick door that closes flush with jamb edge. Where door thickness or jamb shape differs from this configuration, lip extension kits are available. Not available on 7401.

#### STRIKE OPENING

 5/8" adjustable x 1-7/16" x 1/2" deep. Bolt retainer jaw is stainless steel. Strike accepts bolt of Adams Rite 4500, 4700 (discontinued), or 4900 Deadlatch or cylindrical latches.

#### **FACEPLATE**

 Measures 1-1/4" x 4-7/8". 7400 has flat faceplate; 7401 is radiused to match nose on inactive leaf in a pair of aluminum stile glass doors. Available in a wide range of architectural finishes.

#### **VOLTAGE**

 Field selectable to match power source of 12, 16, or 24 VAC/VDC.

#### **CURRENT DRAW/AMPS**

VOLTS	AC INTERMITTENT	DC CONTINUOUS
12	0.163	0.440
16	0.228	0.458*
24	0.084	0.230

<sup>\*</sup>Requires 16 DC adapter (P/N VA 7400-16VDC)

## STANDARD PACKAGE

 Individually boxed with mounting screws, mounting tabs, adhesive shims to accommodate jamb or stile extrusion thickness greater or less than nominal 1/8", an adjustable jaw shim pack and two plug-in voltage adapters for 12/16/24 VAC and 12/24 VDC.

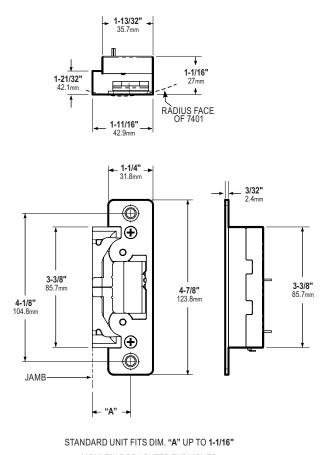
## **OPTIONS**

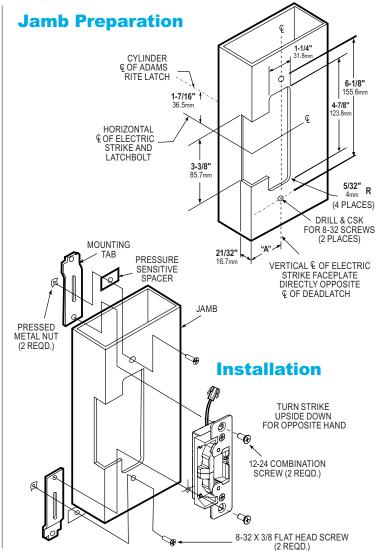
- Monitoring Two internally mounted switches (Form "C") to indicate when the latchbolt is engaged in the strike jaws and a locked/unlocked solenoid status.
- Lip Extension Kits For various dimensions of door centerline to jamb edge.
- Modular Packaging Consult factory or sales representative for details.
- ELX-ElectroLynx<sup>™</sup> Adapter Connects Adams Rite electrified products to ElectroLynx system.
- 16 VDC Adapter VA7400-16VDC required when using 16 VDC power.



All measurements are approximate and are provided for informational purposes only. Refer to the product Installation Instructions.

## **Dimensions**





**ELECTRIC STRIKES** 

MOUNTING BRACKETS FURNISHED

# HOW TO ORDER 7400, 7401 ELECTRIC STRIKE Specify quantity and the following information. Order related products separately.

PRODUCT NO.	FACEPLATE SHAPE	FEATURES	FINISH	
740	0	M		628
	0 Flat	- None	STANDARD FINISHES	629 Bright Stainless
	1 Radius	<b>M</b> Monitored	313 Dark Bronze Anodized	630 Satin Stainless
		A Modular Pack - Body Kit*	335 Black Anodized	RITECOAT FINISH (7401 ONLY)
			605 Bright Brass	119 To match 335 Black Anodized
			606 Satin Brass	121 To match 313 Dark Bronze Anodized
			612 Satin Bronze	130 To match 628 Clear Anodized
		628 Clear Anodized		

Fail-secure can be field converted to fail-safe or vice-versa

\*Modular Packing Program - match body kit with faceplate kit to complete. Use 7400A for standard jambs and 7401A for radius stile mounting. No finish designation required.

RELATED PRODUCTS When purchasing this product, please consider the following related products, available separately:

Options	Power	Deadlatches
Lip extensions.  ELX-ElectroLynx™ Adapter.  VA7400-16VDC Adapter.	4603 Rectifier, 4605/4606 Transformer, Piezo Horn audible indicator, PS-1.	4500 and 4900 Series Deadlatches. Note that 4700 Deadlatch is discontinued and replaced by 4900 Deadlatch.