

CM-4000/5000

MUSHROOM PUSH SWITCHES





CM-4000

FEATURES

- LARGE EASY TO OPERATE RED, GREEN OR BLUE BUTTONS
- 1⁵/8" OR 2³/8" DIAMETER
- MEETS ADA REQUIREMENTS
- MOUNTED ON HEAVY ¹/₄" THICK **ALUMINUM PLATE**
- SINGLE GANG & 1³/₄" WIDTH PLATES AVAILABLE
- INDOOR OR OUTDOOR APPLICATIONS
- DOOR FRAME, WALL & PEDESTAL **MOUNTINGS**
- SPRING RETURN, PUSH/PULL, OR PUSH/TURN OPERATION
- LARGE ENGRAVED SYMBOLS **OR WORDS**

- VANDAL & TAMPER RESISTANT
- FREE SPINNING BUTTON **CANNOT BE UNSCREWED**
- TAMPER PROOF SCREWS PROVIDED
- STACKABLE CONTACTS CAN **CONTROL 6 DISTINCT FUNCTIONS**
- UL/CSA APPROVED SWITCHES RATED 10 AMPS @ 30 VDC
- COLOR CODED 18 AWG SPADE **CONNECTIONS**
- BRUSHED ALUMINUM FINISH
- CUSTOM ENGRAVING, SILKSCREENING AND FINISHES **AVAILABLE**
- FAST & EASY TO INSTALL



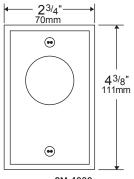
CM-5000

DESCRIPTION

CAMDEN DOOR CONTROLS 4000/5000 Series of push switches are heavy duty pushbuttons, specially designed and manufactured to meet the stringent demands of exit controls. Buttons are available in either green, red, or blue, 1.5/8 or 2.3/8 diameter. They are supplied with a $^{1}/_{4}$ " thick brushed aluminum plate in 1 $^{3}/_{4}$ " or 2 $^{3}/_{4}$ " widths. Optional duranodic finish (US 40) is also available.

No set screws are required, due to the bayonet interlocking of the modular assembly. Buttons are free spinning, for additional protection against vandalism.

The switches are UL/CSA approved, rated at 10 amps @ 30 VDC. The design of the CAMDEN Push Button is modular, so that the contact block switches can be stacked to control up to six distinct functions simultaneously. They can be configured for either spring return (momentary), push / pull (maintained), or push/turn to release (maintained) operation. Optional 1-60 second pneumatic timer. Pneumatic timer features 10 amps @ 30 VDC form Z (N/O and N/C) contacts.



CM-4000

13/4" 44mm (00) 43/8" 111mm 00 CM-4100

APPLICATION

CAMDEN Push Switches are ideal for high traffic areas, such as store and building front entrances, and exits. They can be surface, flush, or mullion (narrow stile) mounted.

CAMDEN Push Switches are designed to control overhead doors, electric locks, electromagnetic locks, electric strikes, automatic doors, and handicap operators. They may also be used for shunting, bypassing alarms, request to exit, timed functions, and other applications. The switches are made for high frequency usage, in an indoor or outdoor environment. CAMDEN Push Switches are versatile, and are supplied in various configurations to suit commercial, industrial and residential applications.



MUSHROOM PUSH SWITCHES


ARCHITECTS / ENGINEERS SPECIFICATIONS

The push switch(es) to be used throughout the site/complex shall be CAMDEN DOOR CONTROLS CM-4000/5000 SERIES Push Switches.

The button shall be designed to be easy to activate, 1 5/8" or 2 3/8" in diameter. The faceplate shall be constructed of 1/4" thick aluminum, and shall be supplied with stainless steel Torx or snake eye security screws. The push button shall be free spinning for additional protection against vandalism. Rating for all electrical contacts, shall be a minimum of 10 amps @ 30 VDC. The switch used shall be a UL/CSA approved type, supplied with color coded spade leads. The switch assembly shall be modular, allowing for up to six distinct functions upon activation of the push button. The mounting shall employ a bayonet assembly, so that no set screws are required to secure the free spinning button.

ORDERING INFORMATION

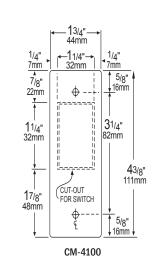
ALL CM-4000 SERIES MUSHROOM Push SWITCHES come with a 1 5/8" mushroom button (red, green, or blue), brushed aluminum faceplate, modular contact block, 2 socket/slotted screws, and 2 tamperproof screws.



ARY NLY ILY DNLY	13/4" 44mm 44mm 17/8"
ARY	OR
NLY ILY	ALL (

7/8"

22mm



CM-5000

1/4" 6mm

11/4" →

32mm

23/8"

60mm

11/2'

38mm

RDERING INFORMATION

CM-4000/5000

23/4" 70mm

_**1**5/8" _

41mm

Ф

CUT-OUT

FOR SWITCH

19mm

5/8"

31/4"

82mm

_5/8"

16mm

41/2"

114mm

. CM-5000 SERIES OVERSIZED MUSHROOM PUSH TTCHES come with a 2 3/8" palm button (red, green, or blue), brushed aluminum 2 3/4" faceplate, modular contact block, 2 socket/slotted screws, and 2 tamperproof screws.

CDDING DETURNALIO COCTAGO AFRITADI

	CM-5000	SPRING RETURN N/O, SPST MOMENTARY
	CM-5010	SPRING RETURN N/C SPST MOMENTARY
	CM-5020	SPRING RETURN N/O & N/C, DPST MOMENTARY
	CM-5030	PUSH/PULL, N/O, SPST MAINTAINED, RED ONLY
	CM-5040	PUSH/PULL, N/C, SPST MAINTAINED, RED ONLY
	CM-5050	PUSH/PULL, N/O $\&$ N/C, DPST MAINTAINED, RED ONLY
	CM-5060	PUSH/TURN TO RELEASE, N/O, SPST MAINTAINED, RED ONLY
	CM-5070	PUSH/TURN TO RELEASE, N/C, SPST MAINTAINED, RED ONLY
	CM-5080	PUSH/TURN TO RELEASE, N/O AND N/C, DPST MAINTAINED, RED ONLY
	CM-5085	SPRING RETURN PNEUMATIC TIMER, 1-60 SECOND

For Color, add: For Finishes, add:

'R'	for RED button	'DUR'	for DURANODIC
'G'	for GREEN button		(US 40)

For Engraving*, add:

'B'

E' for E	(IT engrav	ved in w	hite/
----------	------------	----------	-------

for BLUE button

Ή for WHEELCHAIR symbol engraved in white

'S' for SORTIE engraved in white

'ES' for EXIT/SORTIE engraved in white

'SA' for SALIDA engraved in white

for EXIT/SALIDA engraved in white

(For example, to obtain a CM-5000 in blue with a WHEELCHAIR logo, order CM-5000-HB)

*NOTE: Engraving not available on the PUSH/PULL mushroom buttons

