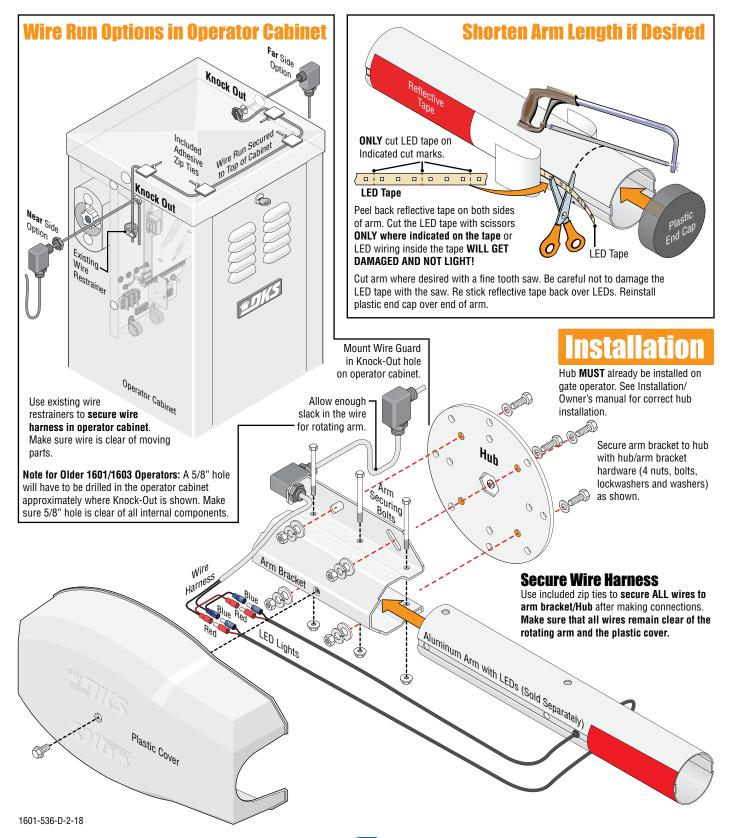
LIGHTED ALUMINUM ARM INSTALLATION KIT

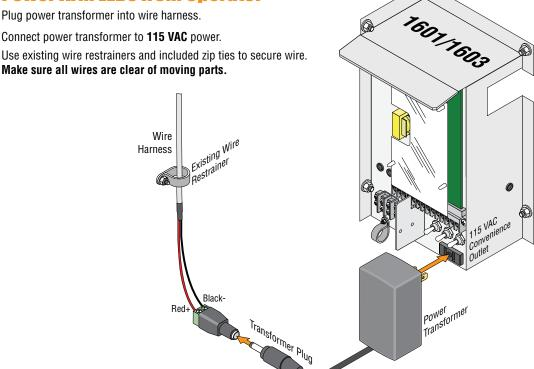
This kit is designed for use on a 1601 or 1603 barrier gate operators. Not for use on a 1602 operator. This kit provides a wire harness to install an aluminum arm **WITH** LED lights, aluminum arm with LEDs sold separately (P/N 1601-518).

Kit Includes: Wire Harness, Power Transformer, Zip Ties, Adhesive Zip Ties.

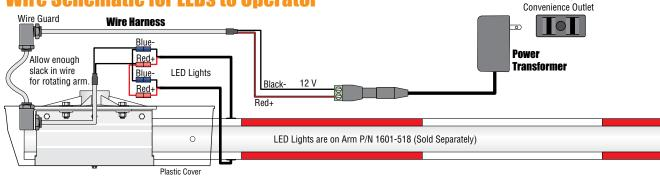




Connect power transformer to 115 VAC power. Use existing wire restrainers and included zip ties to secure wire.

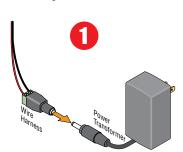




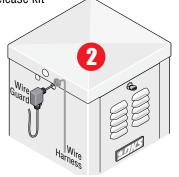


Manual Release when NO "convenience open" or "manual release kit" are used

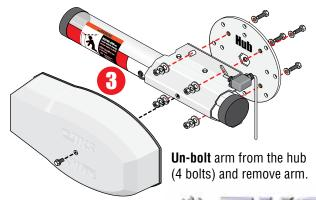
To manually release an aluminum arm when NO convenience open or manual release kit are being used:



Un-plug power transformer from wire harness.



Un-screw wire guard and remove wire harness from operator.



115 VAC

