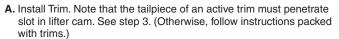


80-9415-0000-000 (04-13) ASSA ABLOY

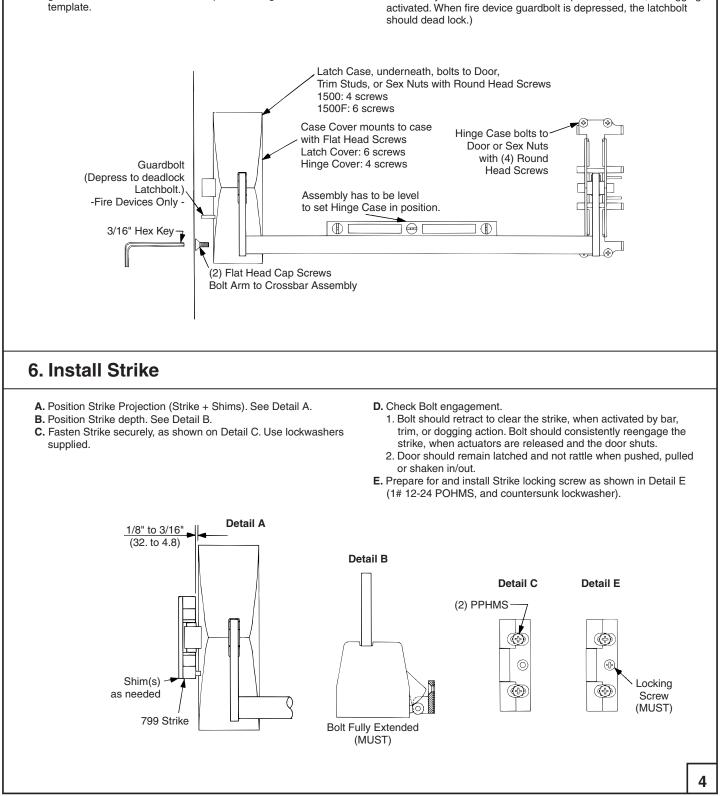
## 5. Mount Device

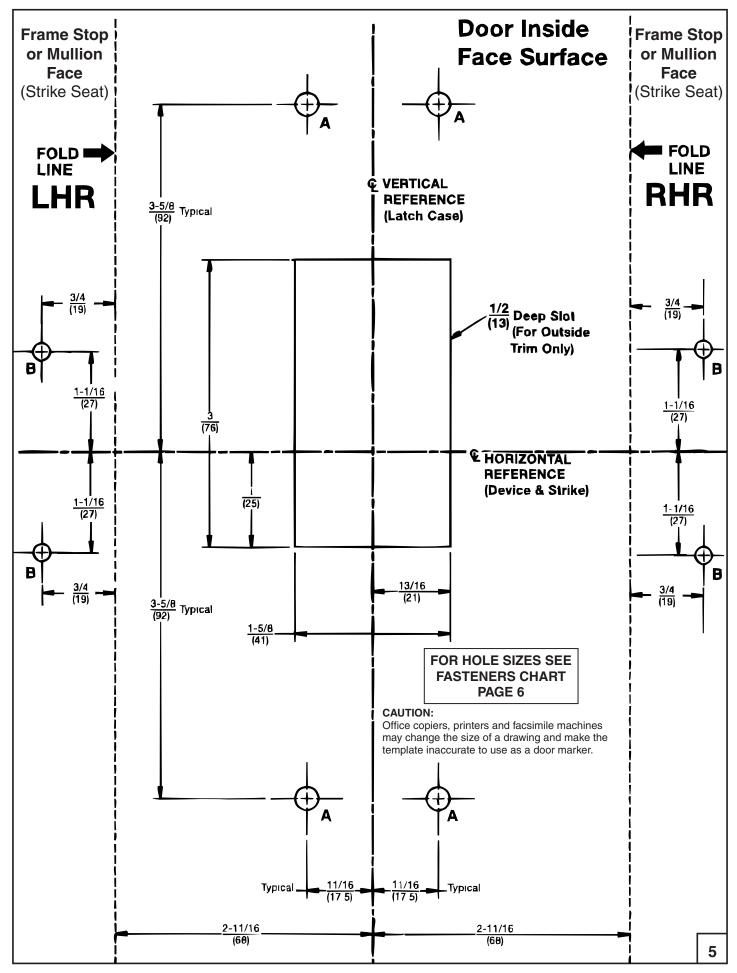


- B. Mount Latch Case with round head machine screws (4 for panic, 6 for fire device). Latch Case mounts to tapped door, trim studs, or sex nuts.
- C. Install Latch Case Cover with (6) flat head screws.
- D. Install Crossbar inserted into Latch Case and Hinge Case Arm grooves. Use crossbar and level to position Hinge Case, as a template.
- E. Locate and prepare (4) holes for Hinge Case mounting screws, as follows

Metal Reinforced Door: 1/4-20 machine screws All other doors: 3/8" (9.5) diameter SNB

- F. Mount Hinge Case with (4) round head machine screws, and Hinge Case Cover with (4) flat head screws.
- G. Reassemble crossbar.
- H. Check device action (Latchbolt should be fully extended. Latchbolt should fully retract when crossbar is depressed, or trim, or dogging activated. When fire device guardbolt is depressed, the latchbolt should dead lock.)





FASTENERS CHART			
HOLE	DOOR/FRAME	FASTENER	PREPARATION
A	Metal Reinforced	1/4-20 PRHMS	Drill #7 (.201'' dia.) Tap: 1/4 - 20
A	All Others	1/ <b>4-20 SNĐ</b>	3/8'' (9 50mm) dia Ihru door
в	Melal Reinforced	10-24 PFHMS	Drill. #26 (.147'' dia.) Tap 10 - 24
	Solid Hardwood	#10x1-1/4'' PFHWS	Pilol Hole 11/64'' (4.40mm) dia.
В	All Others	See Note 3	As required for blind nut used.

## Notes:

- 1. Rectangular slot for Trim Lifter is not required for exit only openings.
- 2. Mark centerline of rods on door face.
- Unreinforced frames require that 10-24 blind rivet nuts (by others) be used to bolt strike.
  Frames are considered not reinforced when strike mounting screws cannot engage (3) full threads.
- 4. Dimensions are given in inches (mm).
- 5. **CAUTION:** Office copiers, printers and facsimile machines may change the size of a drawing and make the template inaccurate to use as a door marker.

## Yale Locks & Hardware

Product Support Tel 800.438.1951 • www.yalelocks.com

Yale Locks & Hardware is a division of Yale Security Inc., an ASSA ABLOY Group company.

Yale® is a registered trademark of Yale Security Inc., an ASSA ABLOY Group company. Other products' brand names may be trademarks or registered trademarks of their respective owners and are mentioned for reference purposes only. These materials are protected under U.S. copyright laws. All contents current at time of publication. Yale Security Inc. reserves the right to change availability of any item in this catalog, its design, construction, and/or its materials. Copyright © 1997, 2013, Yale Security Inc., an ASSA ABLOY Group company.

All rights reserved. Reproduction in whole or in part without the express written permission of Yale Security Inc. is prohibited.

6